

HOUSE BILL 1012

House Appropriations | Human Resources Division Representative Jon Nelson, Chairman

WEST CENTRAL HUMAN SERVICE CENTER OVERVIEW

Brad Brown, Regional Director

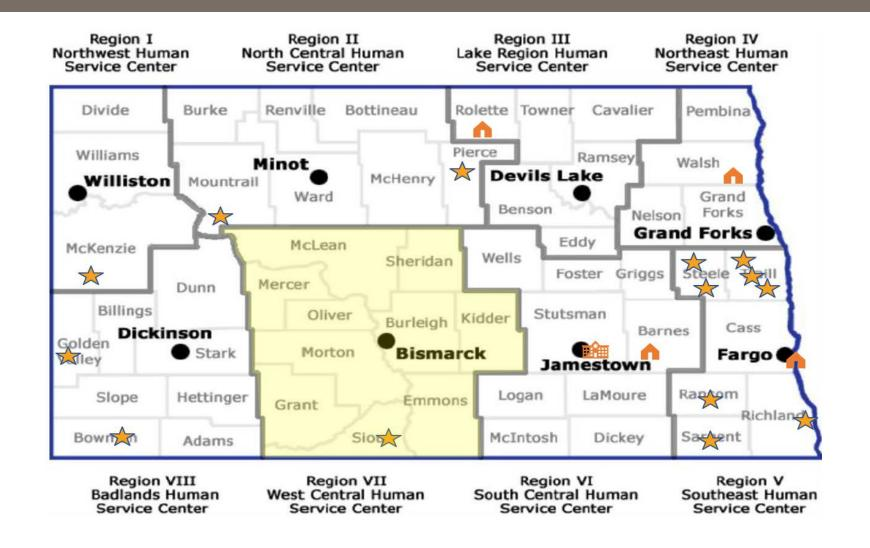


West Central Human Service Center Region VII



Public Behavioral Health System

8 Regional Human Service Centers
 14 Outreach Offices
 4 Satellite Clinics
 1 North Dakota State Hospital



Department of Human Services

WCHSC

19-21	19-21	21-23	#	Assignment of Requested FTE			
FTE FTE Base 12-31-20	vacancies 12-31-20 (from base)	% of FTE	Descriptor	# of FTE			
136.60	93.10	93.10	5	5% 14% 81%	Administration Client Facing Administration Behavioral Health	4.6 13 75.5	

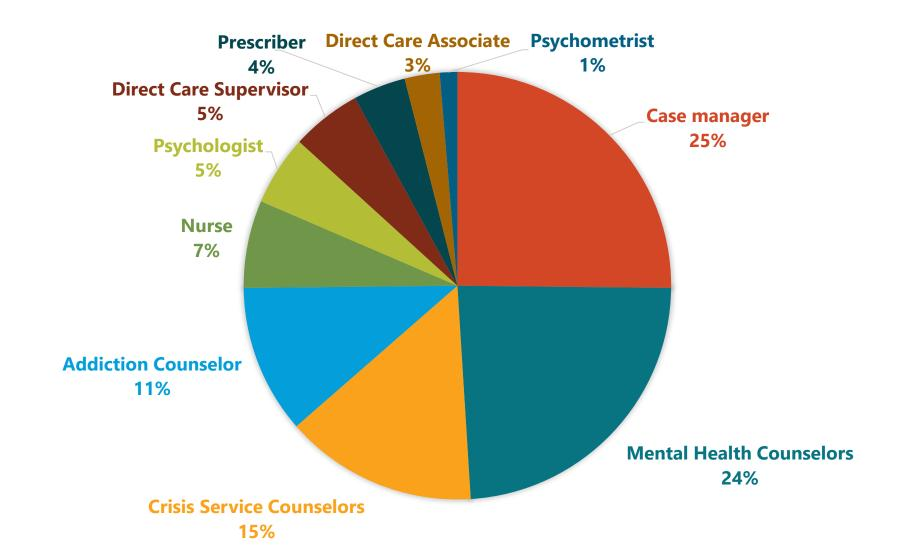
COVID INFO

- Initial expansion of telehealth capacity and retained limited in-person care
- Maintained crisis response throughout
- Returned to primarily in-person care in November

Telework Headcount

Pre-COVID 4 Current

West Central Human Service Center Behavioral Health FTE Breakdown

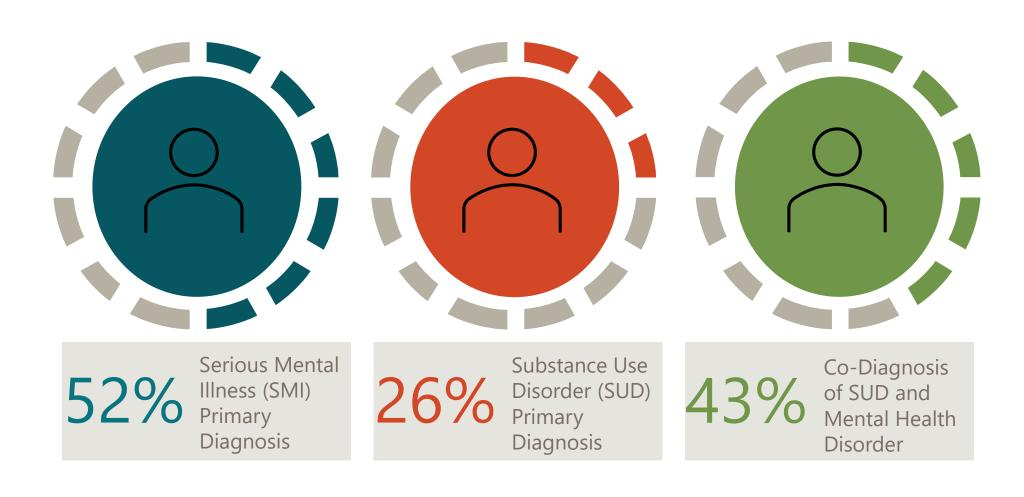


West Central Human Service Center Crisis Services Staffing

WCHSC	Filled	Vacant
New Crisis Staff FTE (3)	3	0
Existing Crisis Staff FTE	8	0

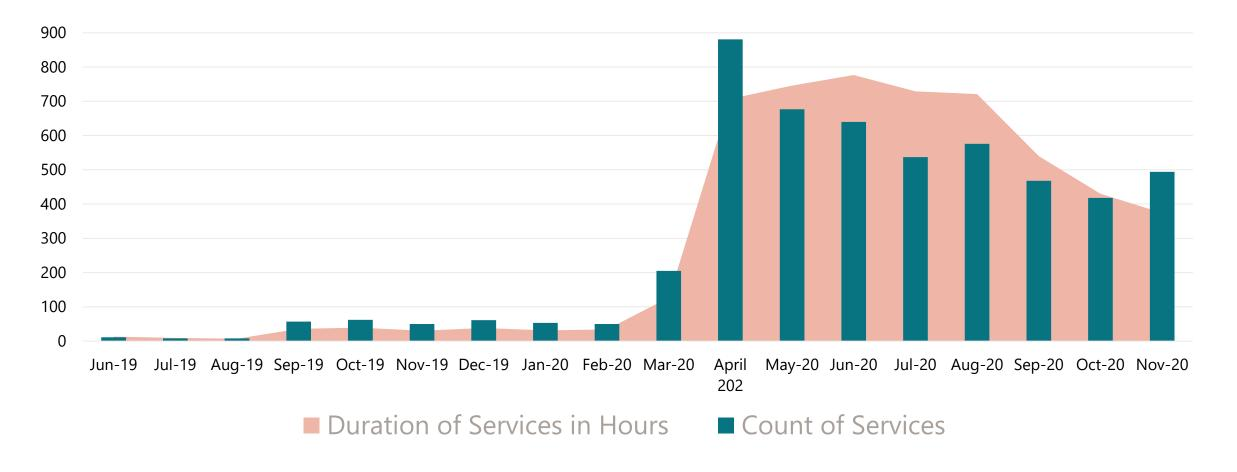
West Central Human Service Center Our Clients

The West Central HSC provided services to 4,369 clients between March 2019 and Nov. 2020.



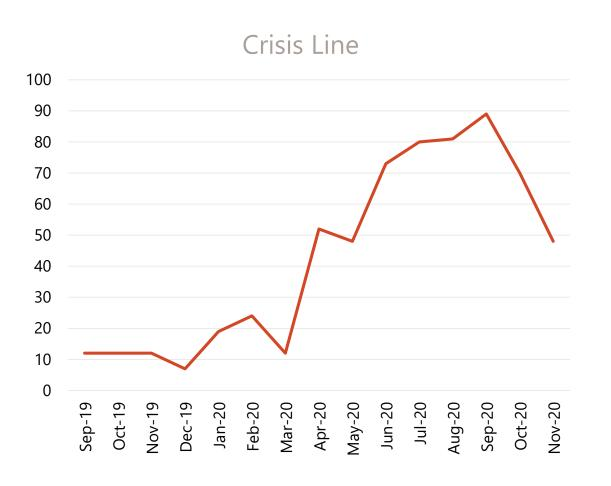
West Central Human Service Center Telehealth Services

West Central HSC transitioned quickly to provide telehealth services to clients during the COVID-19 pandemic to ensure continued necessary services while maintaining safety.



West Central Human Service Center Crisis Services

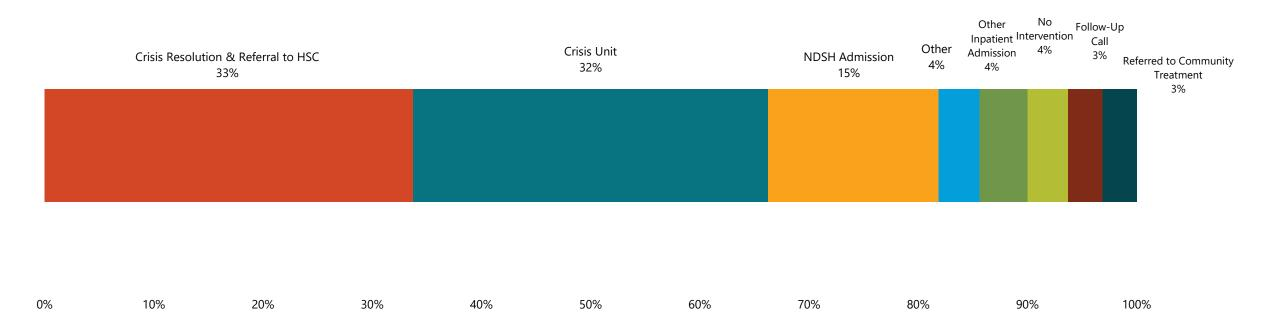
West Central HSC provided 1,415 crisis services from September 2019 through November 2020.



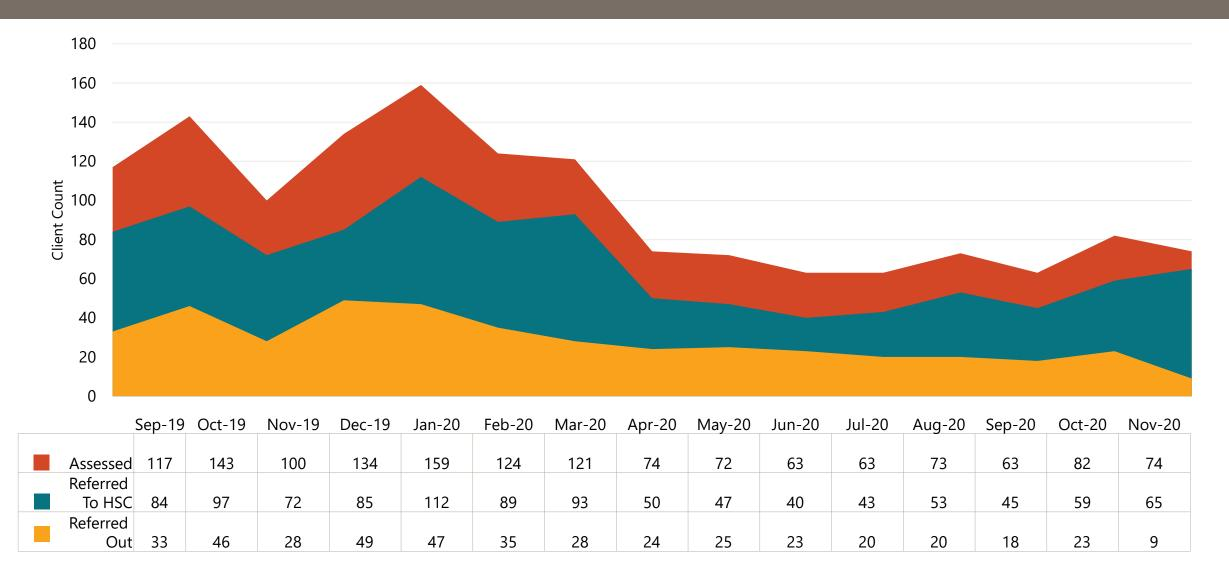


West Central Human Service Center Disposition Following Screening and Triage of Crisis Services

Between September 2019 through November 2020, West Central HSC triaged and screened 159 individuals for crisis services. Of those individuals, 80% were either referred to Crisis Resolution and Referral to HSC, Crisis Unit, or the North Dakota State Hospital.



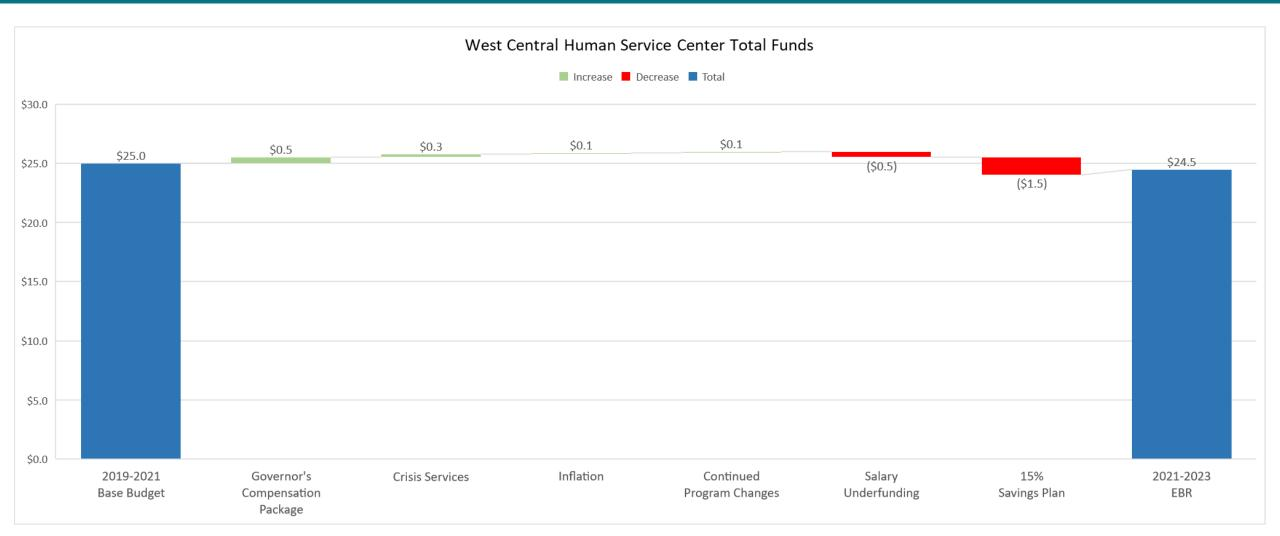
West Central Human Service Center Open Access



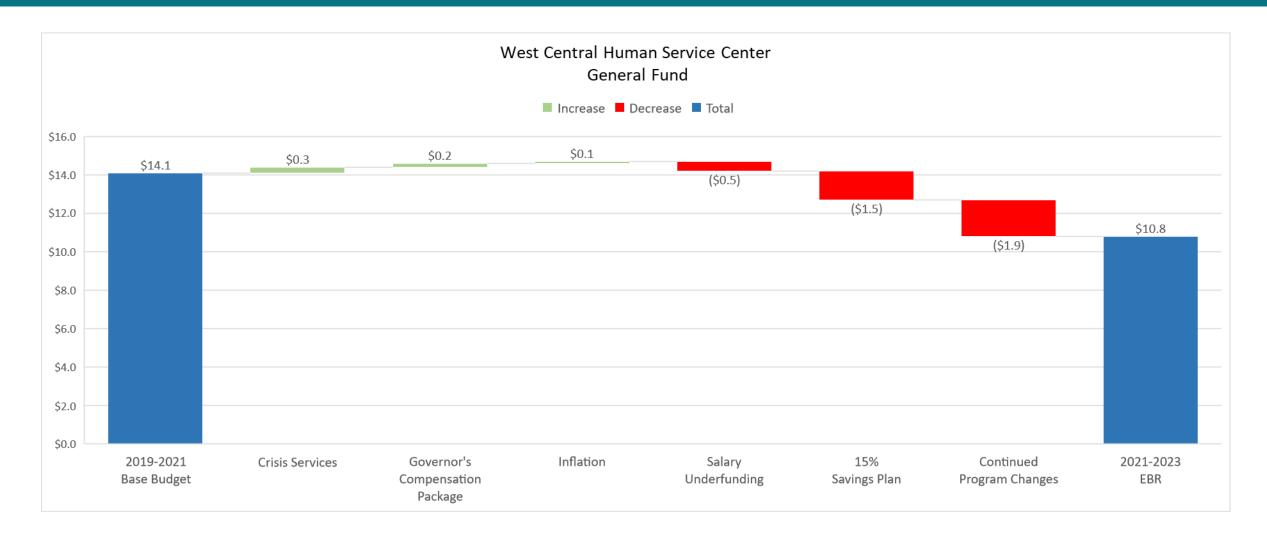
Overview of Budget Changes

Description	2019-2021 Budget	Increase/ (Decrease)	2021-2023 Executive Budget
Salary and Benefits	17,905,866	926,119	18,831,985
Operating	1,887,921	(23,152)	1,864,769
Grants	5,199,758	(1,351,876)	3,847,882
Total	24,993,545	(448,908)	24,544,637
General Fund	14,087,606	(3,296,476)	10,791,130
Federal Funds	8,477,847	1,183,295	9,661,142
Other Funds	2,428,092	1,664,273	4,092,365
Total	24,993,545	(448,908)	24,544,637
Full Time Equivalent (FTE)	93.10	(0.00)	93.10

Overview of Budget Changes (In Millions)



General Fund Changes (In Millions)



Overview Of Budget Changes By Expense Category

Expense Category	2017 - 2019 Biennium Expenditures	2019 - 2021 Base Level Budget	2019 - 2021 Year 1 (SFY 20)	Increase/ (Decrease) to 2021 - 2023	2021 - 2023 Executive Budget Request
51x Salary & Benefits	15,378,024	17,905,866	8,352,177	926,119	18,831,985
52x Travel	242,476	316,131	101,909	(101,881)	214,250
53x Supply	75,226	86,237	29,892	(14,321)	71,916
54x Postage & Printing	41,129	14,000	16,813	24,000	38,000
55x Equipment Under \$5,000	3,526	29,000	9,872	(19,000)	10,000
58x Rent/Leases - Bldg./Equip	1,129,400	1,202,393	602,158	44,612	1,247,005
59x Repairs	9,561	8,000	2,250	-	8,000
61x Professional Development	27,296	30,441	31,994	33,220	63,661
62x Fees - Operating & Professional	75,708	110,109	51,153	(3,907)	106,202
60x IT Expenses	92,016	91,610	44,981	14,126	105,736
71x Grants, Benefits, & Claims	4,623,875	5,199,758	1,837,854	(1,351,876)	3,847,882
Total	21,698,237	24,993,545	11,081,053	(448,908)	24,544,637

Overview Of Budget Changes By Funding Source

Expense Category	2017 - 2019 Biennium Expenditures	2019 - 2021 Base Level Budget	2019 - 2021 Year 1 (SFY 20)	Increase/ (Decrease) to 2021 - 2023	2021 - 2023 Executive Budget Request
General	12,091,784	14,087,606	8,651,800	(3,296,476)	10,791,130
Federal	7,620,935	8,477,847	2,297,527	1,183,295	9,661,142
Other	1,985,518	2,428,092	131,726	1,664,273	4,092,365
Total	21,698,237	24,993,545	11,081,053	(448,908)	24,544,637