

HOUSE BILL 1012

House Appropriations | Human Resources Division Representative Jon Nelson, Chairman

BADLANDS HUMAN SERVICE CENTER OVERVIEW

Jessica Odermann, Regional Director

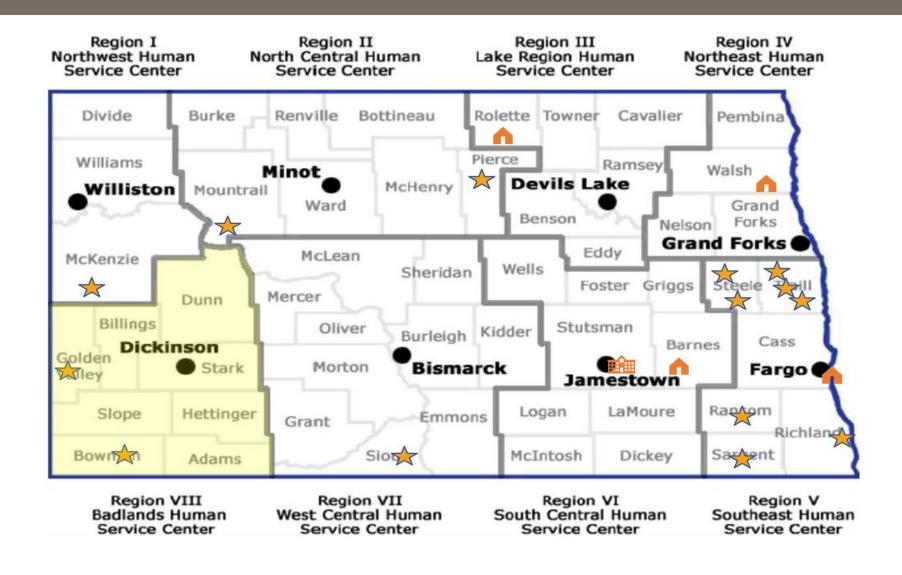


Badlands Human Service Center Region VIII



Public Behavioral Health System

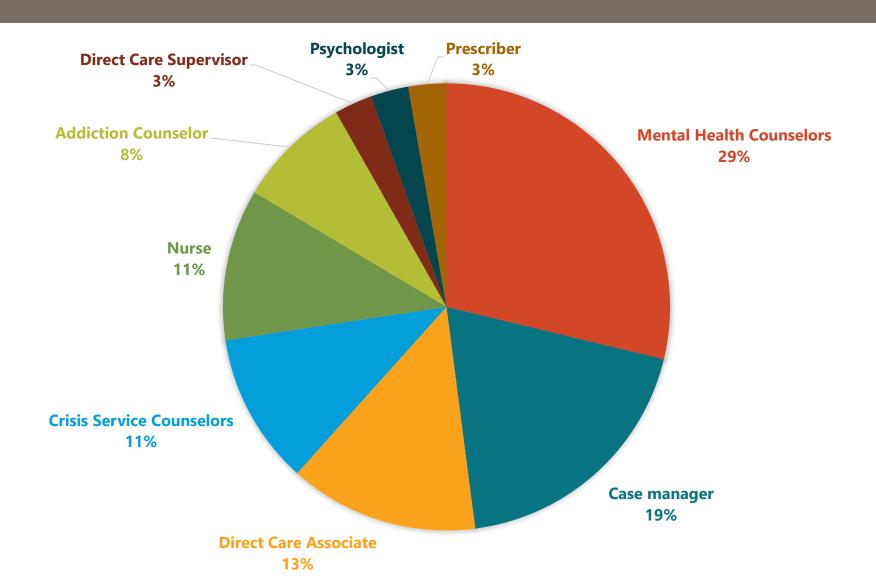
8 Regional Human Service Centers
 14 Outreach Offices
 4 Satellite Clinics
 1 North Dakota State Hospital



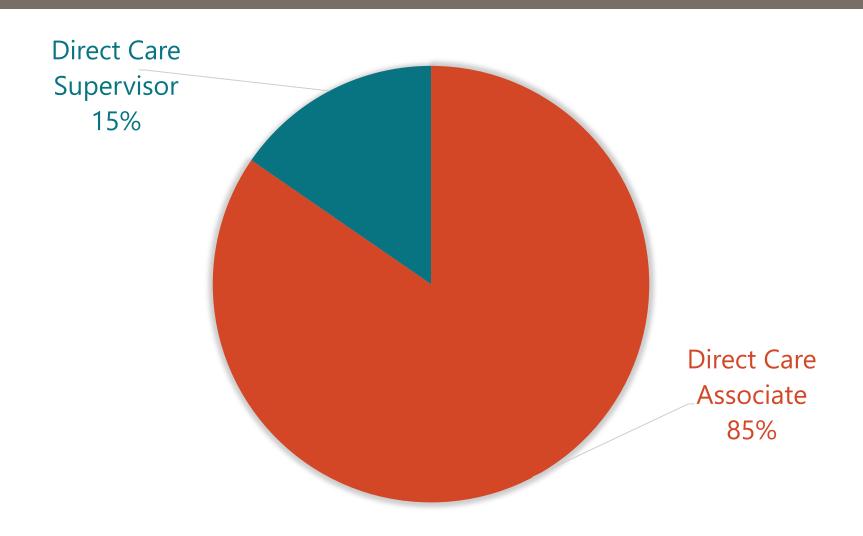
Department of Human Services

BLHSC								
19-21	19-21 21-23 Authorized Request Base FTE FTE Realigned	21-23	#	Assignment of Requested FTE				
Authorized FTE Base			vacancies 12-31-20 (from base)	% of FTE	Descriptor			# of FTE
80.75	60.00	60.00	7	9% 8% 83%	Administration Client Facing Administration Behavioral Health			5.5 5 49.5
COVID INFO				Telework Headcount				
 Initial expansion of telehealth capacity and retained limited in-person care Maintained crisis response throughout Returned to primarily in-person care in November 			out	Pre-C0 3		Current 4.50		

Badlands Human Service Center Behavioral Health FTE Breakdown, HSC



Badlands Human Service Center Behavioral Health FTE Breakdown, Residential Care Center

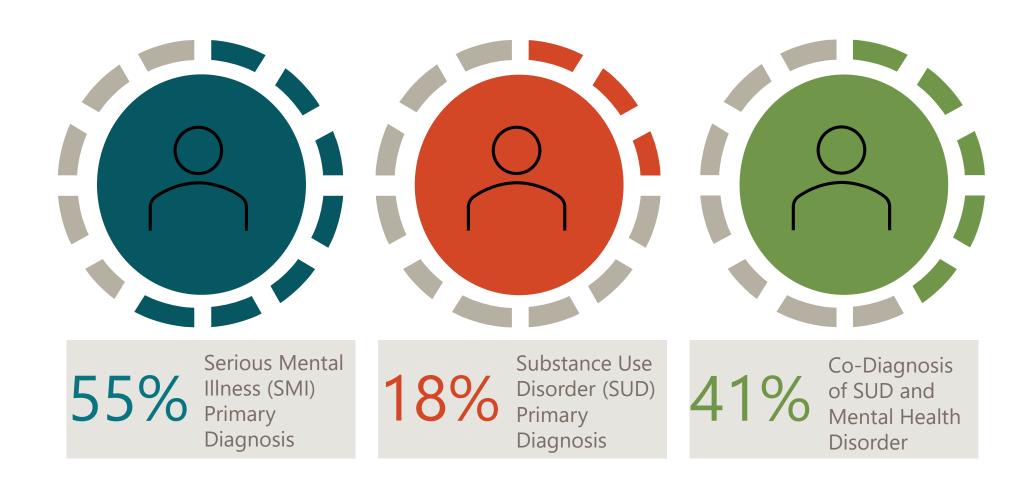


Badlands Human Service Center Crisis Services Staffing

BLHSC	Filled	Vacant
New Crisis Staff FTE (4)	1	3
Existing Crisis Staff FTE	2	0

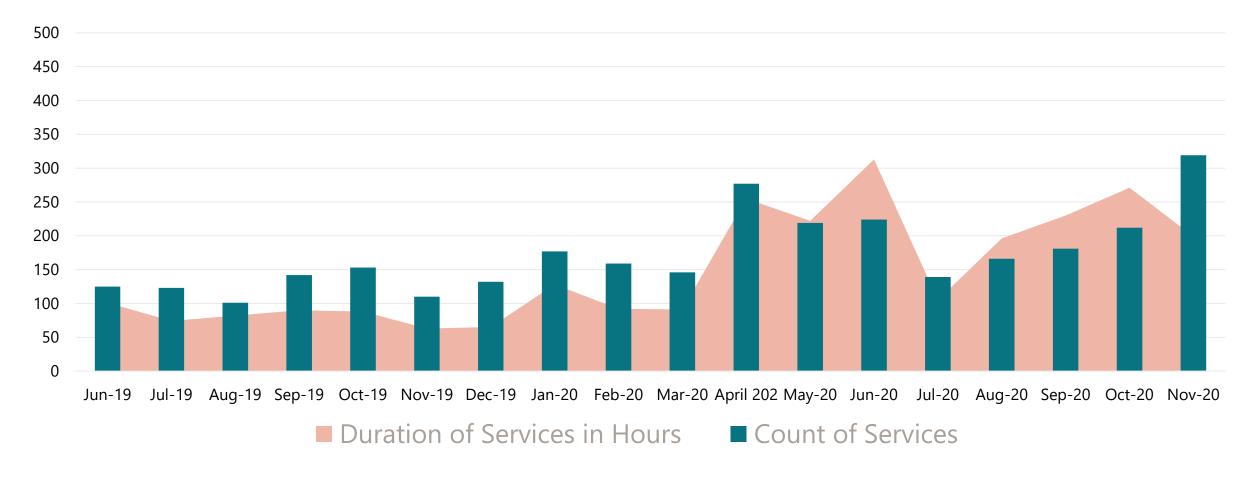
Badlands Human Service Center Our Clients

The Badlands HSC provided services to 1,841 clients between March 2019 and Nov. 2020.



Badlands Human Service Center Telehealth Services

Badlands HSC transitioned quickly to provide telehealth services to clients during the COVID-19 pandemic to ensure continued necessary services while maintaining safety.

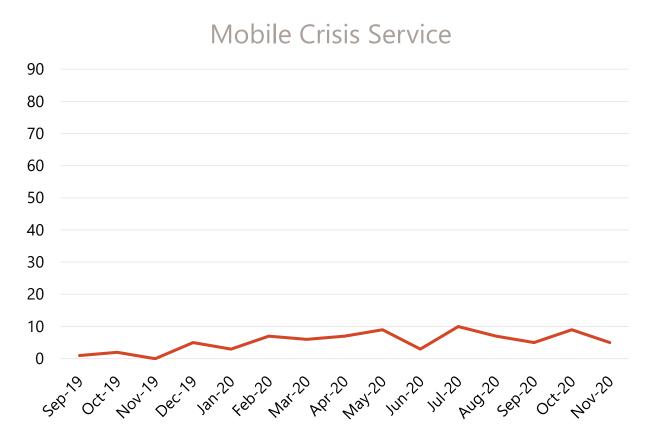


Badlands Human Service Center

Crisis Services

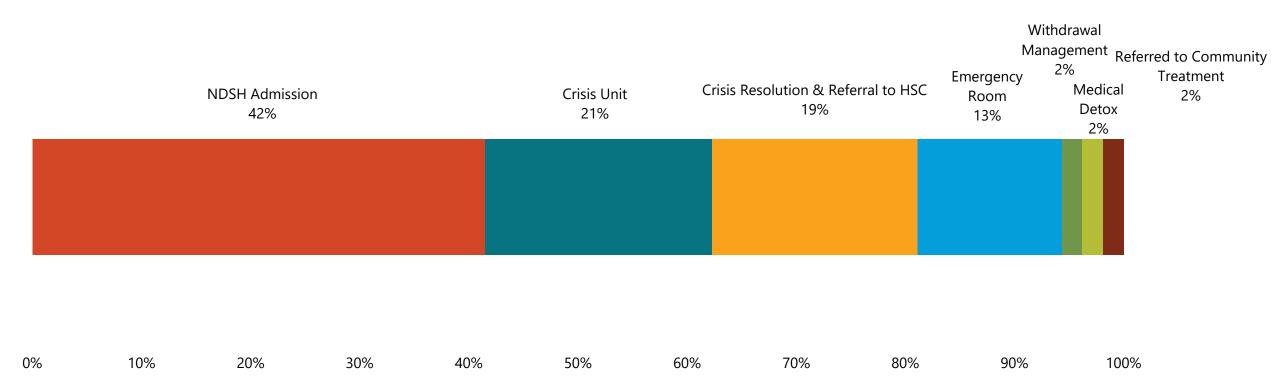
Badlands HSC provided 471 crisis services from September 2019 through November 2020.



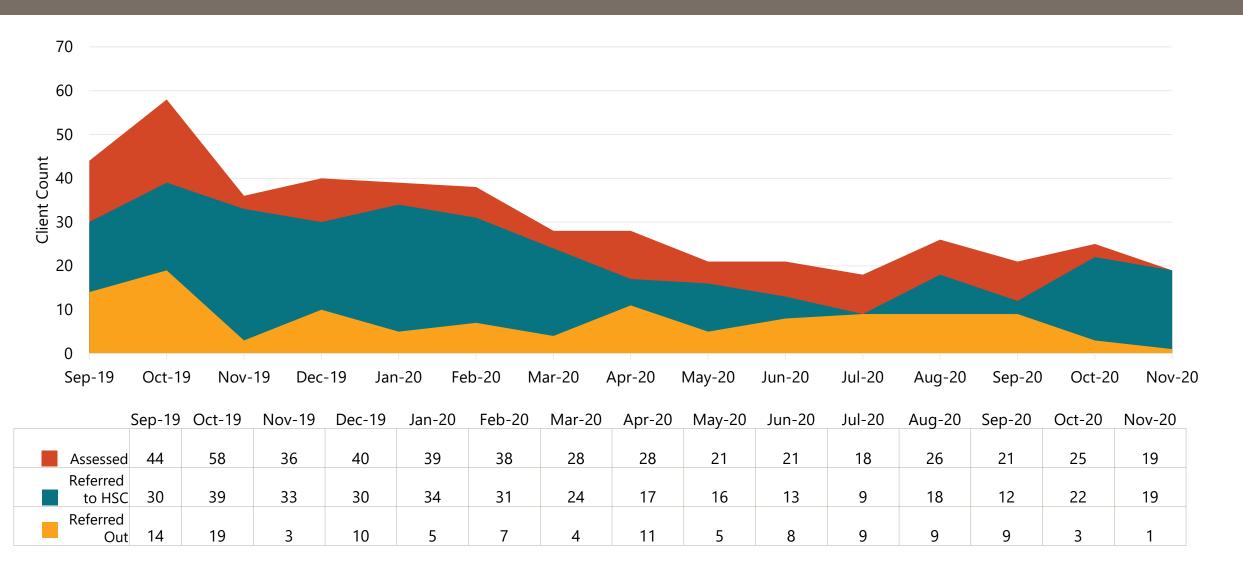


Badlands Human Service Center Disposition following Screening and Triage of Crisis Services

Between September 2019 through November 2020, Badlands HSC triaged and screened 48 individuals for crisis services. Of those individuals, 82% were either referred to the North Dakota State Hospital, Crisis Unit, or Crisis Resolution and Referral of HSC.



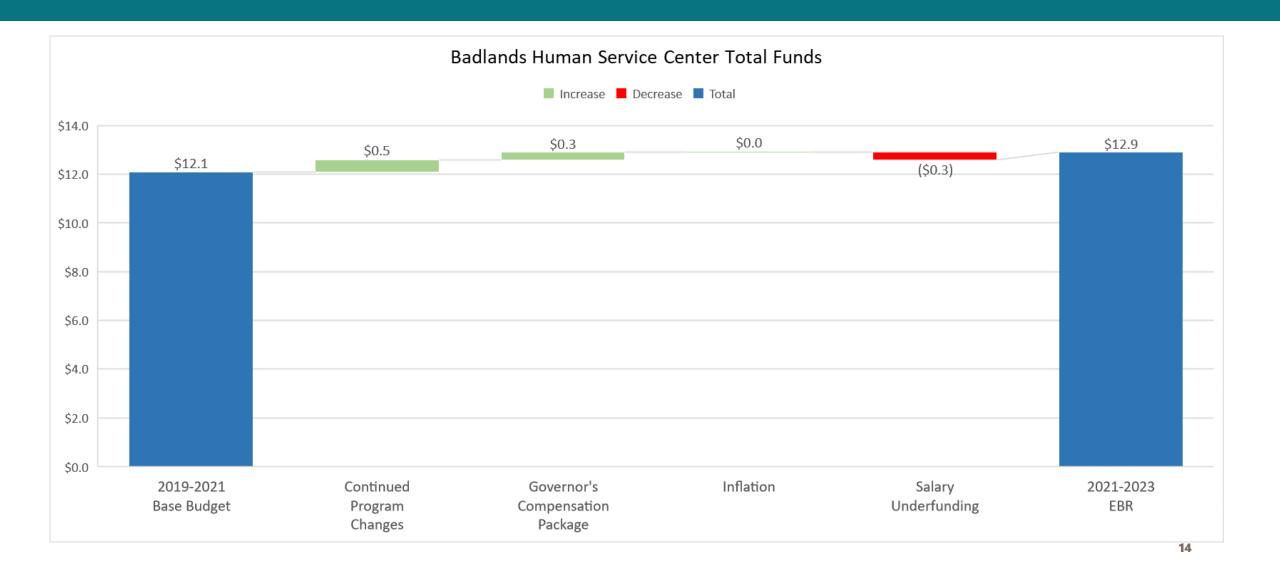
Badlands Human Service Center Open Access



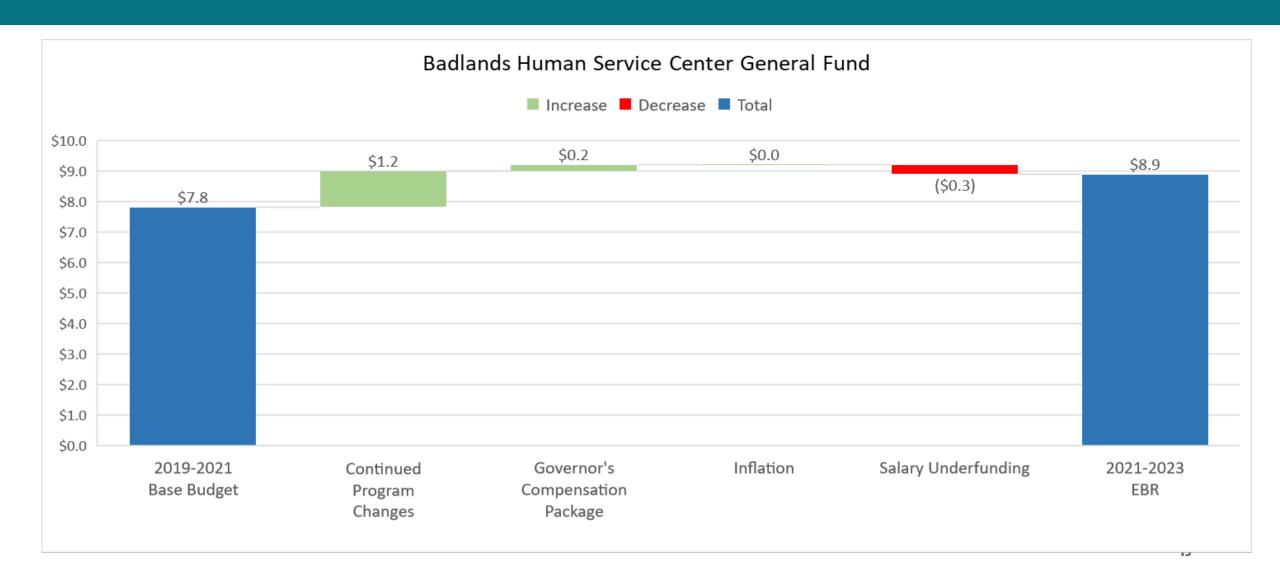
Overview of Budget Changes

Description	2019-2021 Budget	Increase/ (Decrease)	2021-2023 Executive Budget
Salaries and Benefits	10,193,522	784,941	10,978,463
Operating	1,479,745	139,511	1,619,256
Grants	378,234	(88,183)	290,051
Total	12,051,501	836,268	12,887,769
General Fund	7,753,557	1,099,291	8,852,848
Federal Funds	2,671,537	(389,751)	2,281,786
Other Funds	1,626,407	126,728	1,753,135
Total	12,051,501	836,268	12,887,769
Full Time Equivalent (FTE)	60.00	(0.00)	60.00

Overview of Budget Changes (In Millions)



General Fund Changes (In Millions)



Overview Of Budget Changes By Expense Category

Expense Category	2017 - 2019 Biennium Expenditures	2019 - 2021 Base Level Budget	2019 - 2021 Year 1 (SFY 20)	Increase/ (Decrease) to 2021 - 2023	2021 - 2023 Executive Budget Request
51x Salary & Benefits	7,613,018	10,193,522	4,279,765	784,941	10,978,463
52x Travel	102,303	124,934	37,092	(4,934)	120,000
53x Supply	87,676	137,716	45,016	(12,629)	125,087
54x Postage & Printing	12,489	27,028	4,881	(7,878)	19,150
55x Equipment Under \$5,000	8,482	7,000	4,408	(1,750)	5,250
56x Utilities	22,215	27,448	11,691	(448)	27,000
58x Rent/Leases - Bldg./Equip	746,083	989,971	372,980	(49,872)	940,099
59x Repairs	8,936	8,560	3,405	2,000	10,560
61x Professional Development	13,047	16,228	4,912	2,184	18,412
62x Fees - Operating & Professional	49,904	82,999	41,134	209,632	292,631
60x IT Expenses	57,685	57,861	27,744	3,205	61,066
71x Grants, Benefits, & Claims	278,522	378,234	109,751	(88,183)	290,051
Total	9,000,360	12,051,501	4,942,779	836,268	12,887,769

Overview Of Budget Changes By Funding Source

Expense Category	2017 - 2019 Biennium Expenditures	2019 - 2021 Base Level Budget	2019 - 2021 Year 1 (SFY 20)	Increase/ (Decrease) to 2021 - 2023	2021 - 2023 Executive Budget Request
General	4,738,342	7,753,557	4,124,958	1,099,291	8,852,848
Federal	2,895,312	2,671,537	375,994	(389,751)	2,281,786
Other	1,366,706	1,626,407	441,827	126,728	1,753,135
Total	9,000,360	12,051,501	4,942,779	836,268	