

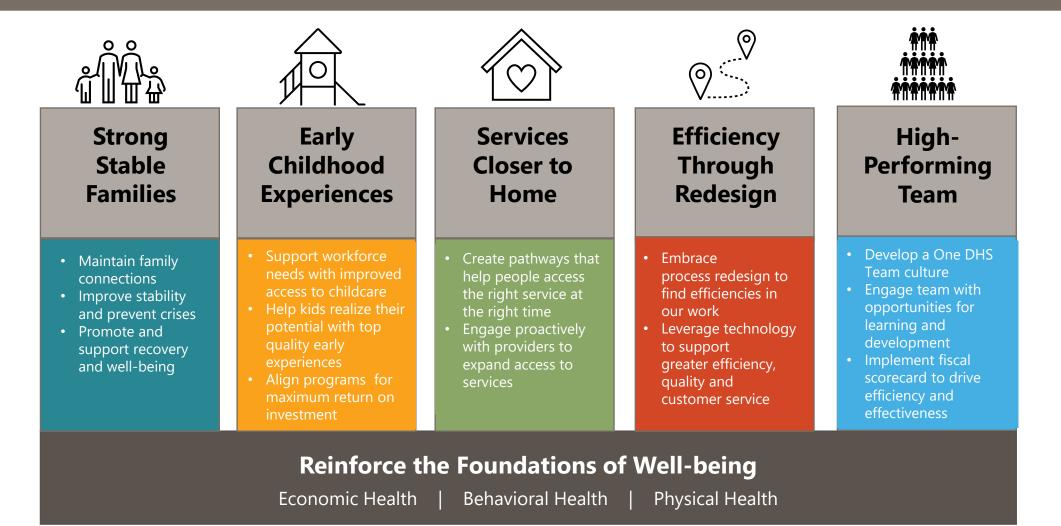
House Bill 1012 House Appropriations | Human Resources Division Representative Jon Nelson, Chairman

Aging & Adult Services

Helping older adults and adults with physical disabilities to remain living in their homes and communities



DHS 2021-2025 KEY PRIORITIES



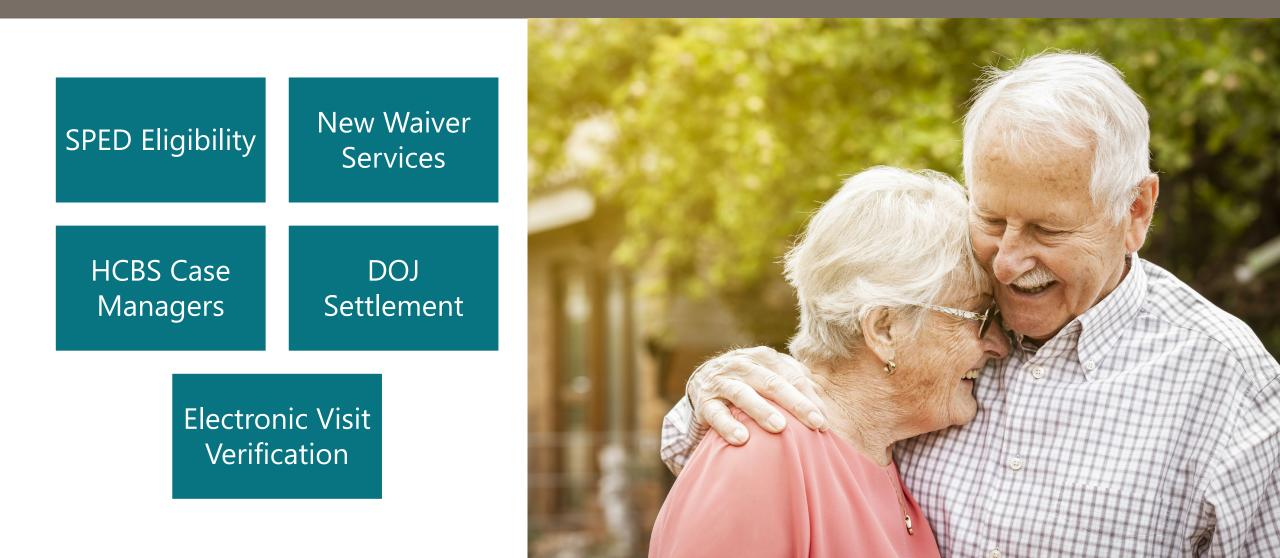
AGING & ADULT SERVICES Program Purpose

Help older adults and individuals with physical disabilities to remain in their own homes and communities.

Protect the health, safety, welfare and rights of residents of long-term care settings and vulnerable adults in the community.



AGING & ADULT SERVICES New in 19-21



AGING & ADULT SERVICES What we do

Aging & Disability Resource Link (ADRL)

- Toll free resource line for people with questions about how to access services
- Centralized intake for HCBS services
- Proactive in-reach and out-reach to build awareness of HCBS options

HCBS Case Management

- HCBS case management provided to consumers
- Eligibility review
- Care Team
 planning
- Service authorization

Protective Services

- Vulnerable Adult Protective Services delivered statewide
- Ombudsman services for long term care residents

Senior Nutrition & Community Supports

- Administration of Older Americans Act
- Senior nutrition program
- Support for Family Caregivers
- Lifespan Respite grant

Administration HCBS and Partnerships

- HCBS 1915(c)
 Medicaid waiver
- Medicaid State
 Plan Personal
 Care
- SPED / Expanded SPED
- Money Follows the Person

AGING & ADULT SERVICES Aging & Disability Resource Link (ADRL)

Web 6147

Phone 2,776

Top 5 Information Requests

- In-home assistance
- Adult protective services
- Medicaid information
- Family caregiver support program (FCSP)
- Older adults/aging lssues



AGING & ADULT SERVICES ADRL Centralized Intake

- Process to receive HCBS referrals
- Based on no wrong door (NWD) approach
- Network built to support individuals needing LTC services by simplifying and streamlining access to information and services
- 6 FTE dedicated to centralized intake
- Fully implemented January 2021

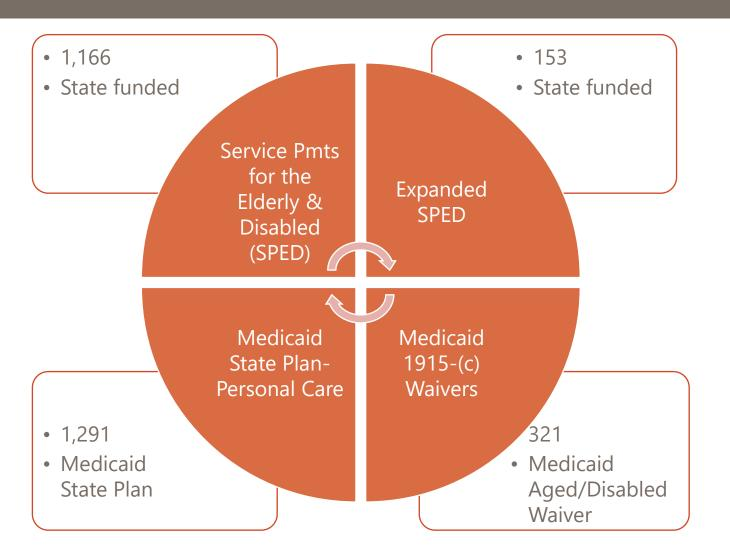


AGING & ADULT SERVICES Home and Community Based Services

2,300

HCBS supported 2,300 unduplicated recipients

- Primarily serves older adults and individuals with physical disabilities
- Recipients must be both functionally and financially eligible
- May have client cost share based on income
- Federal and state funds



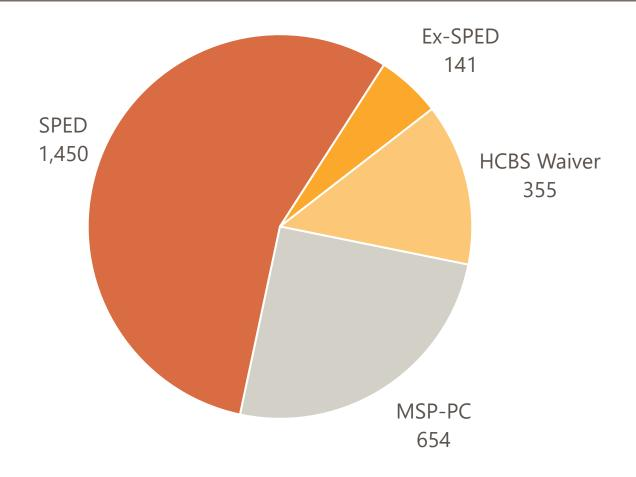
AGING & ADULT SERVICES Types of *Support Services* available via HCBS

- Adult Day Care
- Adult Foster Care
- Adult Residential Care
- Attendant Care
- Case Management
- Chore Service
- Community Support Services / Residential Habilitation
- Community Transition Services
- Companionship
- Emergency Response System
- Environmental Modification
- Extended Personal Care

- Emergency Response System
- Environmental Modification
- Family Home Care & Family Personal Care
- Home Delivered Meals
- Homemaker Services
- Non-Medical Transportation
- Personal Care Services
- Respite Care
- Specialized Equipment
- Supervision
- Supported Employment
- Transitional Care

AGING & ADULT SERVICES Individuals receiving HCBS services (Nov 2020)

ND's HCBS for older adults and people with physical disabilities are coordinated by 64 HCBS case managers and delivered by 1149 **Qualified Service** Providers (QSPs) who served 2,300 people ages 18-104 in 2020



Source: DHS HCBS Caseload Data Nov 2020

AGING & ADULT SERVICES HCBS Case Managers

64

HCBS case managers who work in 19 Human Service Zones across ND

3,057

Individuals served by HCBS case managers (Nov 2020)

283 & 54

On average, 283 new referrals and 54 new cases opened for HCBS each month



AGING & ADULT SERVICES | NEW IN 19-21 HCBS Investments – SPED Eligibility

- Rebased client fee schedule and annual Cost of Living Adjustment (COLA)
- Updated functional eligibility criteria
- Resulted in **730 new clients** accessing services in CY2020
- 25% increase in the total number served in CY2019
 - 94% have assets less than \$25,000
 - Average monthly service cost of \$486 per person



AGING & ADULT SERVICES | NEW IN 19-21 HCBS Investments – Enhanced services

Added Services to Medicaid 1915(c) Aged & Disabled Waiver

- Residential habilitation
- Community supports
- Companionship

Services provide for up to 24-hour care in a private home or agency adult foster care and reduce social isolation of Medicaid eligible adults who screen at a Nursing Facility Level of Care



Meet Joan



In ND we served 1,166 people like Joan in CY2020

Joan is 83 years old

She lives alone in her own home Joan has assets of less than \$25,000. She has a monthly income of \$1,020 per month

Joan has several age-related physical impairments (vision loss, rheumatoid arthritis, heart disease) that make it hard for her to complete housework and personal cares

Joan is a good candidate for **SPED** services.

Meet Lana



In ND we served 153 people like Lana in CY2020 Lana is 62 years old

She lives alone in an apartment.

Lana is Medicaid eligible. Her monthly income is from SSI, \$783 per month

Lana has some behavioral health needs and difficulty remembering to take her medications. Lana needs a safe, supervised, structured environment.

Lana is a good candidate for **Expanded SPED** services.

Meet Betty



In ND we serve an average of 321 people like Betty each year Betty is 67 years old

Betty lives with her husband who is her primary caregiver.

Her monthly income comes from SSI is \$1191 each month. Betty is Medicaid eligible.

She meets a Nursing Facility Level of Care because of her dementia and related impairments. She needs supervision and help with her personal cares.

Betty is a good candidate for the **HCBS Medicaid Waiver.**

Meet Margo



In ND we served an average of 588 people like Margo each year

Margo is 63 years old

Margo has a number of disability-related physical impairments. She needs hands-on care for an average of 240-300 hours per month.

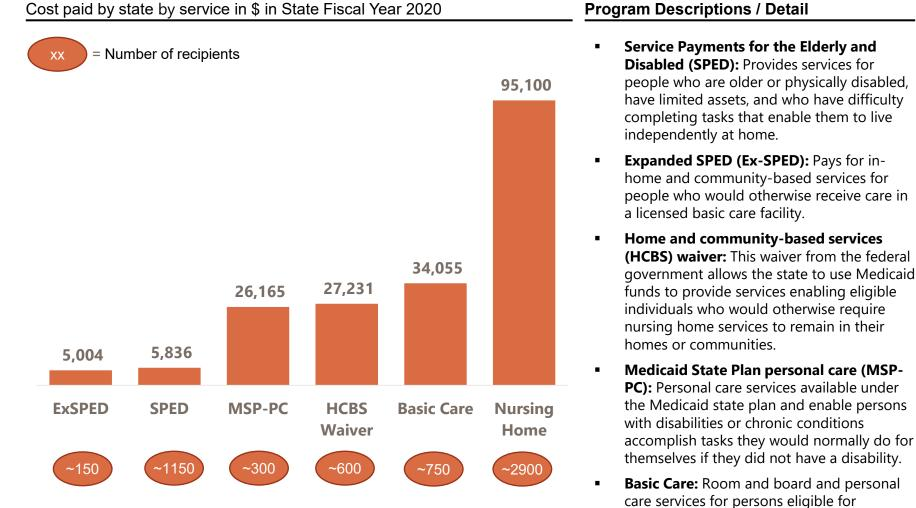
She is Medicaid eligible and meets a nursing home level of care.

Margo is considered high need as she is impaired in at least 5 activities of daily living (ADLs). For Margo, this includes bathing, dressing, feeding, toileting, continence, transferring, mobility inside.

Margo is a good candidate for **Medicaid State Planfunded Personal Care**

DHS FUNDED LONG TERM CARE AND HCBS SERVICES Total cost by type of service

Cost Per Recipient Per Year

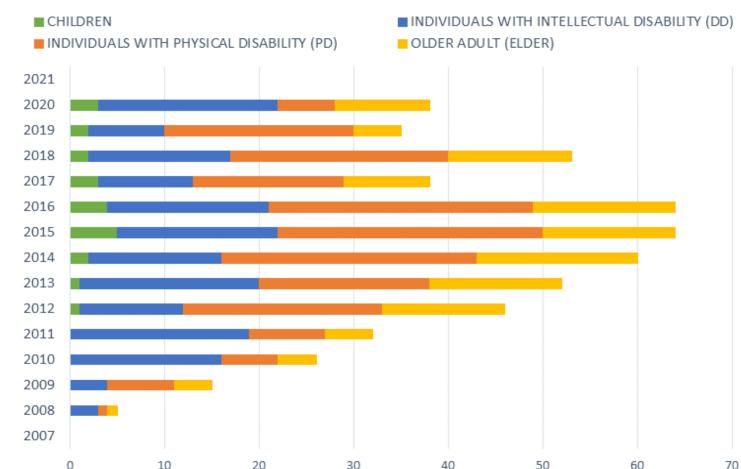


Medicaid.

AGING & ADULT SERVICES Money Follows the Person

Federal Grant designed to assist states to increase the use of home and community-based services (LTSS System Rebalancing)

- Eliminate barriers that prevent individuals from receiving LTSS in the settings of their choice
- Original award \$8.9 million (2007)
- Award through 2020 \$29 million (fed) and \$1.7 million (state)
- Transitioned 528 individuals from institutional settings back to the community



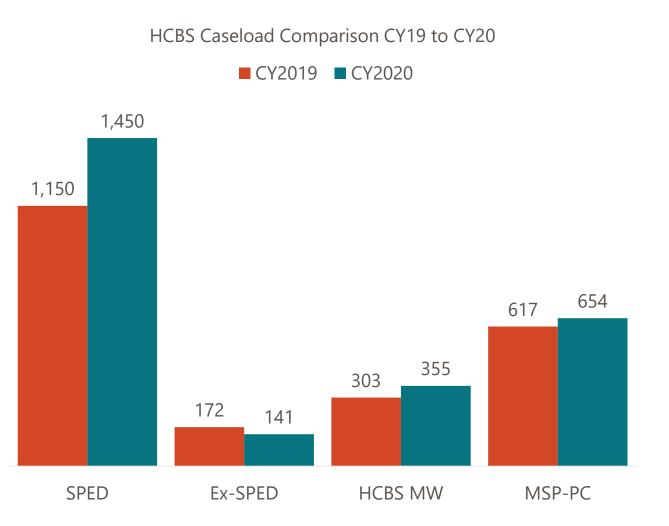
RUNNING MFP TRANSITION SUMMARY PER YEAR

AGING & ADULT SERVICES Key Changes due to COVID: Home & Community Based Services

HCBS services have continued to be provided throughout pandemic

- Administrative Flexibility
- Allowed virtual case management
- Service flexibility e.g., authorize family to provide care
- Temporary increase service rates for family personal care and supervision
- Modified provider qualifications to speed enrollment

Noted increase in Social Isolation among HCBS recipients

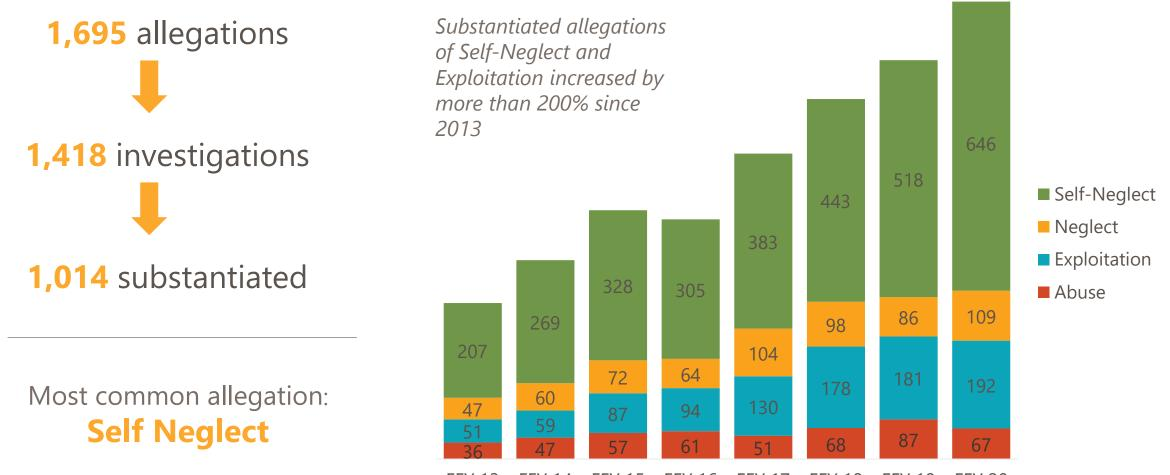


AGING & ADULT SERVICES Vulnerable Adult Protective Service (VAPS)

The program addresses the safety of vulnerable adults who are at-risk of harm due to the presence or threat of abuse, neglect, or exploitation.



AGING & ADULT SERVICES Vulnerable Adult Protective Service (VAPS)



FFY 13 FFY 14 FFY 15 FFY 16 FFY 17 FFY 18 FFY 19 FFY 20

AGING & ADULT SERVICES Long Term Care Ombudsman

Long-Term Care Ombudsmen are advocates for resident rights. They help protect the quality of life and quality of care of anybody who lives in a nursing home, basic care or an assisted living facility.



AGING & ADULT SERVICES Long Term Care Ombudsman

ND Long Term Care System

5,635 Nursing Facility Beds* 676 Swing Beds 2,054 Basic Care Beds 3,066 Assisted Living Units

*In 252 facilities located in 79 communities

Most Common Complaints

Nursing Homes/Swing Bed

- Autonomy, Choice, Preference, Exercise of Rights, Privacy
- Care
- Systems/Others

Basic Care & Assisted Living

- Autonomy, Choice, Preference, Exercise of Rights, Privacy
- Admission, Transfer, Discharge, Eviction
- Financial, Property (Not due to Financial Exploitation)

1,267 Information and Consultations

448 Complaints Received 305 Cases opened

AGING & ADULT SERVICES Guardianship Establishment Fund

Fund covers most petitioning costs for eligible incapacitated adults

151

incapacitated adults served in 17-19 biennium. 147 served to date in 19-21 biennium

\$2,500

Max petitioning cost per person



AGING & ADULT SERVICES Older Americans Act (OAA)

24,600

Older adults served in FFY2019

Serves people age 60+ No income limits

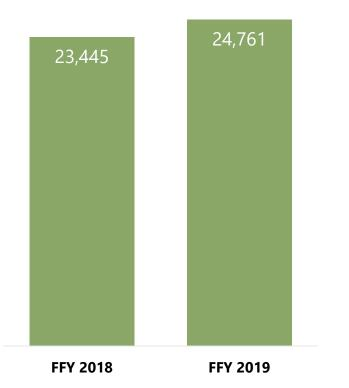
Voluntary contribution Cannot deny service due to unwillingness or inability to contribute

Federal, state, and local funds



AGING & ADULT SERVICES Older Adults served with Older American Act Funds

Clients Served with OAA Funds increased by 6%



3,919

Clients with household income at or below **poverty** level (increase of 5% over FFY2018)

4,457

Clients **over age 85** (increase of 2% over FFY2018)

11,882

Clients who lived in **rural** areas (increase of 2% over FFY2018)

AGING & ADULT SERVICES Senior Nutrition Services

Nutrition services **reduce** hunger, **food insecurity**, malnutrition, and **promote socialization** of older adults.

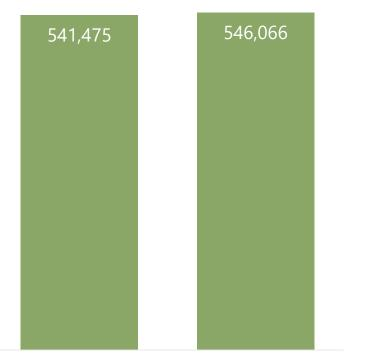
Seniors with food insecurity can have many negative health consequences:

- Prolonged hospital stays
- Unintentional weight loss that can increase need for physical assistance



AGING & ADULT SERVICES Older American Act Funds Nutrition Services

In 2019 people utilized home delivered and congregate meals in roughly equal rates




23%

Seniors receiving home delivered meals who are "high nutrition risk" (1,113 of 4,801 individuals served)

9.5% of the 14,311 individuals who received congregate meals in 2019 were "high nutrition risk"

23%

of Seniors receiving homedelivered meals have 2 or more ADL limitations (1,124 of 4,801 individuals served)



Home Delivered Meals Congregate Meals

AGING & ADULT SERVICES Key Changes due to COVID: Nutrition Services

The pandemic changed the way meals are delivered to older adults.

Meals options:

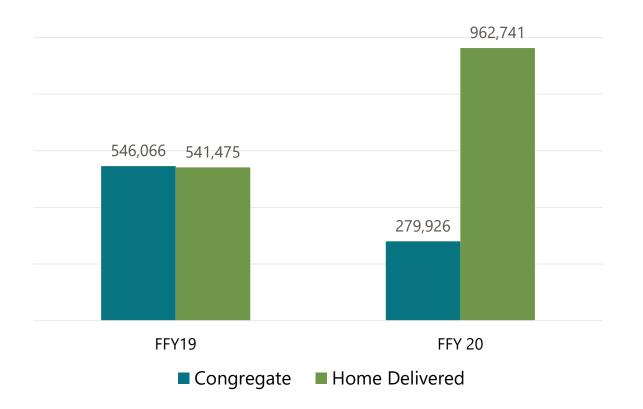
- Home delivered
- Pre-packaged grab-and-go
- Curbside pickup
- Frozen meal options

1,242,667

Meals served FFY2020 increased by 14% over FFY2019

> **9,362** Consumers served

Nutrition services shifted toward home-delivered meals during COVID



AGING & ADULT SERVICES Key Changes due to COVID: Nutrition Services

Home-Delivered Meals

Increased per meal rate from \$4.60 to \$7.00 to account for increased administrative costs

Funding	
FFCRA	\$1.2 M
CARES	\$2.4 M
ND CARES	\$1.132 M

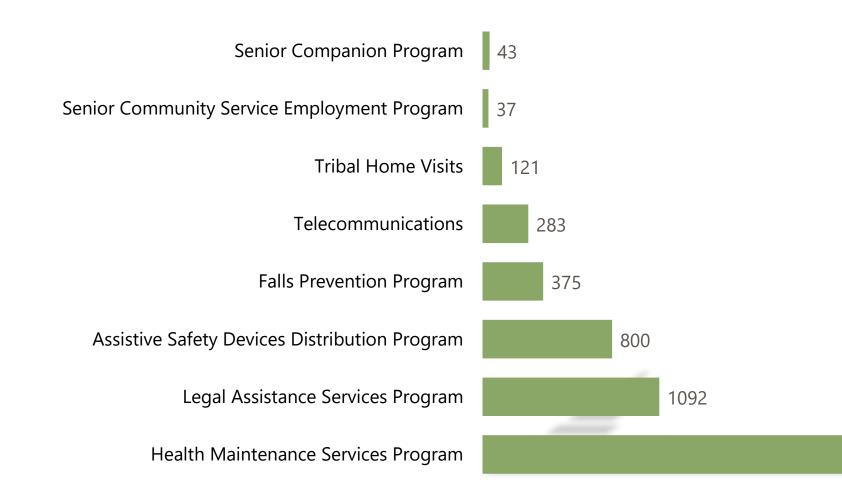


NORTH DAKOTA OLDER AMERICANS ACT NUTRITION SITES

MAP LEGEND: STATE TOTAL: **Congregate Nutrition Sites Only Congregate Nutrition Sites Only** 09 Home Delivered Meals (HDM) Only Home Delivered Meals (HDM) Only 51 0 219 Both Congregate and HDM Options 149 Both Congregate and HDM Options Café 60 Nutrition Sites 10 Café 60 Nutrition Sites 0 CAVALIER PEMBINA TOWNER RENVILLE BURKE BOTTINEAU DIVIDE 0 ROLETTE **WILLIAMS** PIERCE RAMSEY WALSH 00 BENSON MOUNTRAIL MCHENRY



AGING & ADULT SERVICES Other OAA services that support older adults



AGING & ADULT SERVICES State-funded Supportive Service programs

Dementia Care Program

- Care Consultation
- Education, training, information and referral for professionals, caregivers and the public

Telecomm Equipment Distribution

 Specialized telecommunications equipment for individuals with communication impairments

AGING & ADULT SERVICES Key Changes due to COVID: Supportive Services

The COVID-19 pandemic disproportionally impacted older adults.

Supportive Community Services

Funds companionship and shopping support for older adults

Funding CARES

\$1.0 M

Family Caregiver Services

Funding

CARFS

Increased allowable amount of respite and supplemental services

\$0.5 M

Ombudsman Activities


Technology to allow for virtual visits in skilled nursing facilities and basic care

Funding CARES

\$0.1 M

AGING & ADULT SERVICES Key Changes due to COVID: Aging Disability Resource Link (ADRL)

- Additional \$305K ADRL grant (ACL via FFCRA / CARES)
- Serves individuals 18+ with a disability impacted by COVID-19
 - Transition coordination services
 - Financial assistance for onetime moving costs, and rental assistance
 - Companionship services and shopping
 - Technology to allow for virtual visits in skilled nursing facilities & basic care



AGING & ADULT SERVICES Settlement Agreement between U.S. DOJ & State of ND

Purpose is to ensure that the State will meet the ADA requirements by providing services, programs, and activities for individuals with physical disabilities in the most integrated setting appropriate to their needs.

Effective December 14, 2020

Agreement will terminate eight years after effective date if Parties agree that the state has attained substantial compliance with all provisions and maintained that compliance for a period of one year.



AGING & ADULT SERVICES | DOJ SETTLEMENT Americans with Disabilities Act

The Americans with Disabilities Act (ADA) requires public agencies to **eliminate unnecessary segregation** of persons with disabilities and provide services in the **most** <u>integrated setting</u>

appropriate to the needs of the individual.

In **1999** the Federal Supreme Court **Olmstead** decision **affirmed** the **ADA** requirements.



AGING & ADULT SERVICES | DOJ SETTLEMENT Benefits of DOJ Agreement



Expands and raises awareness about community-based care options available to adults with physical disabilities



Allows individuals to make **informed choices**, including the option to receive care while enjoying the benefits of community living in the least restrictive setting



Builds upon the investments made by the 2019 Legislature and our **shared goal** of improving services to citizens

WHO ARE WE TRYING TO REACH?

TARGET POPULATION

Basic Eligibility

- Individual with physical disability
- Over age 21
- Eligible or likely to become eligible to receive Medicaid long-term services and supports (LTSS)
- Is likely to require LTSS for at least 90 days.



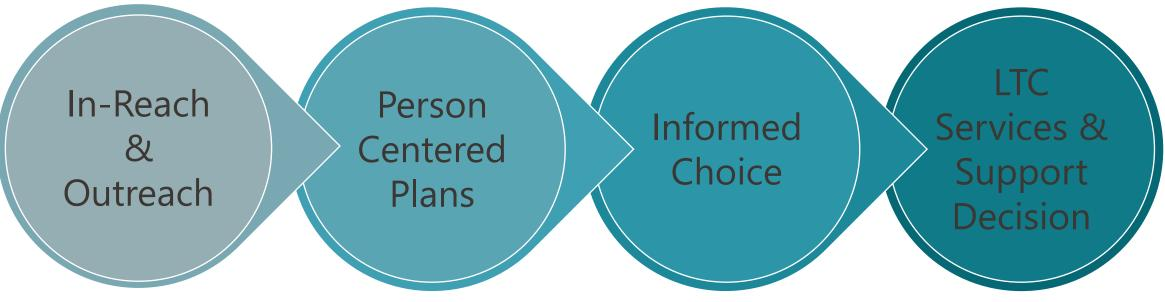
IF in skilled nursing setting

- Receive Medicaid-funded nursing facility services AND
 - Likely to require long term services and supports
- Receive nursing facility services AND
 - Likely to become eligible for Medicaid within 90 days, have submitted a Medicaid application, and have approval for a longterm nursing facility stay

IF in hospital or home setting

- Referred for a nursing facility level of care determination AND
 - Likely to need services long term
- Need services to continue living in the community AND
 - Currently have a HCBS Case Manager or have contacted the ADRL

AGING & ADULT SERVICES Informed Choice Strategy – Implemented January 1, 2021



- Process to identify individuals and give them an opportunity to make an informed decision about where to receive services.
- In-Reach: Making connections when individual is in hospital or skilled nursing facilities.
- Out-Reach: Connecting with someone who is living in their home and searching for care.

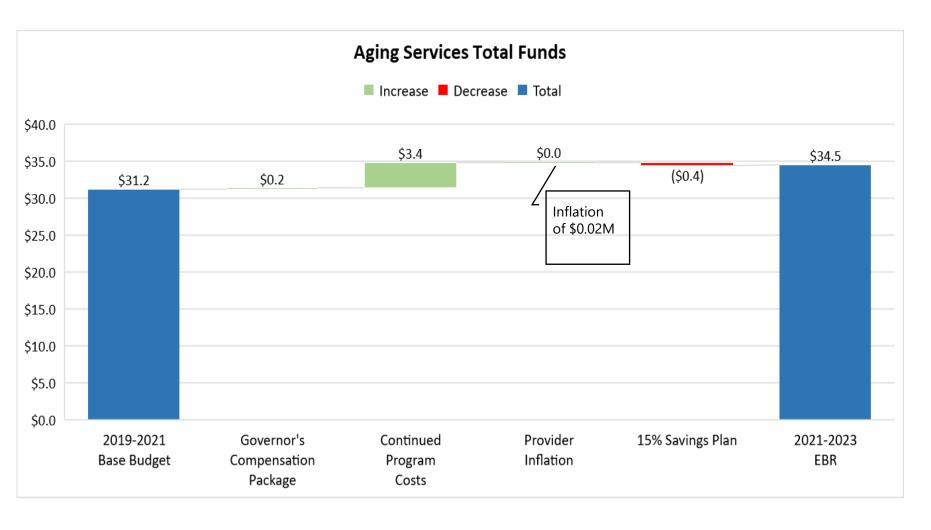
- Process, driven by the individual that identifies supports and services that are necessary to meet the individual's needs in the most integrated setting.
- Consumer works with HCBS case manager to examine range of options.
- The choice that is made after person has been provided with information about options for integrated settings and engaged in person-centered planning.
- Finalization of Care Plan and connection to resources as needed.

- Decision about individual care. All decisions are respected, and consumer is assisted in accessing HCBS if desired.
- Individual receives services in the setting and manner they selected; periodic follow up with case manager continues.

OVERVIEW OF BUDGET CHANGES

Description	2019-2021 Budget	Increase/ (Decrease)	2021-2023 Executive Budget	
Salary and Wages	7,531,996	1,115,342	8,647,338	
Operating	20,507,198	1,178,637	21,685,835	
Grants	3,175,102	944,491	4,119,593	
Total	31,214,296	3,238,470	34,452,766	
General Fund	12,128,232	297,546	12,425,778	
Federal Funds	18,109,325	3,171,725	21,281,050	
Other Funds	976,739	(230,801)	745,938	
Total	31,214,296	3,238,470	34,452,766	
Full Time Equivalent (FTE)	44.00	0.00	44.00	

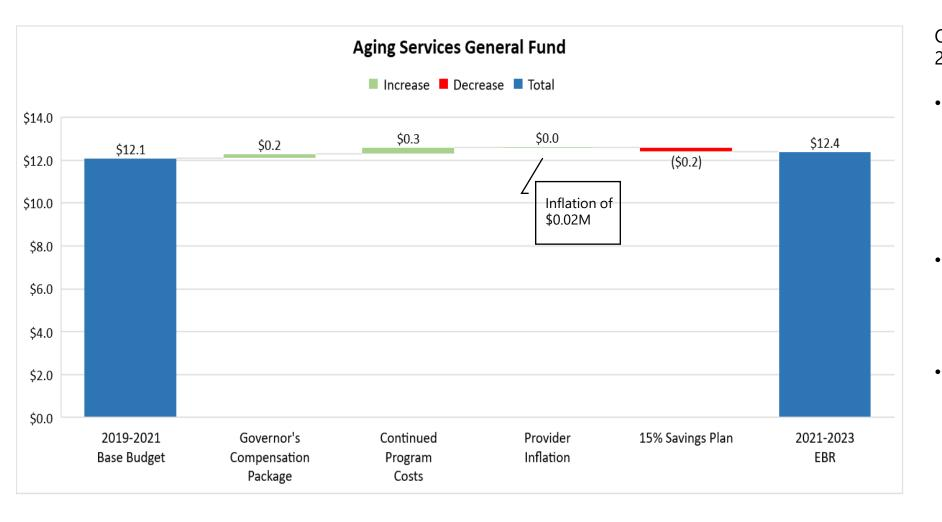
AGING & ADULT SERVICES Overview of Total Budget Changes (in millions)



Overall increase of \$3.2M from 2019-2021 Base Budget

- Continued Program Costs of \$3.4M:
 - Annual salary adjustments of \$0.9M
 - Increase in rent at PHP of \$0.2M
 - Increase in contracted costs of \$2.3M
- Provider Inflation of \$0.02M:
 - VAPS contracts with counties
 - State Funds to Providers
- 15% Savings Plan of (\$0.4M):
 - Elimination of rent at PHP of (\$0.2M)
 - Reduction of contracted costs for Alzheimer's Association Dementia Care of (\$0.2M)

AGING & ADULT SERVICES Overview of General Fund Budget Changes (in millions)



Overall increase of \$0.3M from 2019-2021 Base Budget


- Continued Program Costs of \$0.3M:
 - Annual salary adjustments of \$0.4M
 - Operating costs of (\$0.1M)
- Provider Inflation of \$0.02M:
 - VAPS contracts with counties
 - State Funds to Providers
- 15% Savings Plan of (\$0.2M):
 - Elimination of rent at PHP of (\$0.08M)
 - Reduction of contracted costs for Alzheimer's Association Dementia Care of (\$0.168M)

AGING & ADULT SERVICES Nutrition Walk-Through

North Dakota Department of Human Services

Changes in Nutrition Services from 2019-2021 Appropriation to 2021-2023 Executive Budget To House

				2021-2023		2021-2023
	2019-2021	Changes in	Changes in	Budget to	Inflation	Budget To
Service Description	Appropriation	federal funds	general fund	OMB	1%/1%	House
Congregate Meals	5,102,530	0	0	5,102,530	0	5,102,530
Home Delivered Meals	3,826,794	0	0	3,826,794	0	3,826,794
Nutrition Services Incentives	1,693,820	0	0	1,693,820	0	1,693,820
State Funds to Providers	1,392,038	0	0	1,392,038	20,950	1,412,988
Total	12,015,182	0	0	12,015,182	20,950	12,036,132
General Funds	4,182,656	0	0	4,182,656	20,950	4,203,606



Aging & Adult Services Budget Summary

19-21 Budget

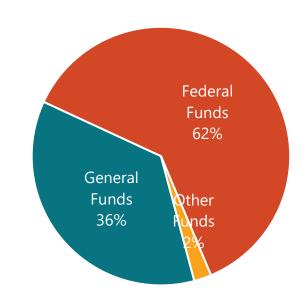
\$31,214,295

21-23 Budget (exec)

\$34,452,766

44 FTEs; no change in FTEs projected; \$3,238,471 budget increase (98% in federal funds)

- Implementation of in-reach and out-reach and centralized intake for home and community-based services
- Continuation of Money Follows the Person
 - Various programmatic and operating efficiencies





Contact Information

Nancy Nikolas Maier, Division Director 1237 W Divide Ave, Suite 6 Bismarck, North Dakota 58501-1208

Phone: 701-328-4601 Toll-Free Aging & Disability Resource LINK: 1-855-462-5465 E-mail: carechoice@nd.gov

