SENATE BILL 2012 SENATE APPROPRIATIONS SENATOR RAY HOLMBERG, CHAIRMAN

Life Skills and Transition Center Susan Foerster, Superintendent





- 2019 marks 30 Years of Accreditation with Council of Quality and Leadership
- Integral part of the statewide provider system
- Serve as the safety net
- Admissions only when needs have exceeded community resources
- Need the specialized expertise available







Residential Services

Vocational Services

Outreach Services

LSTC PROGRAMS



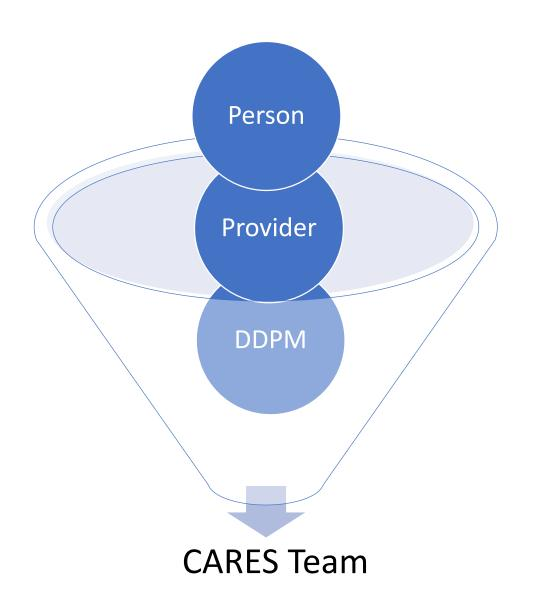
Evaluation
Services
(CARES)
Clinical
Assistance
Resource



CARES Clinic



DD
Behavioral
Health
Services



CARES SERVICES

Supports provided primarily in the persons current living and/or employment settings



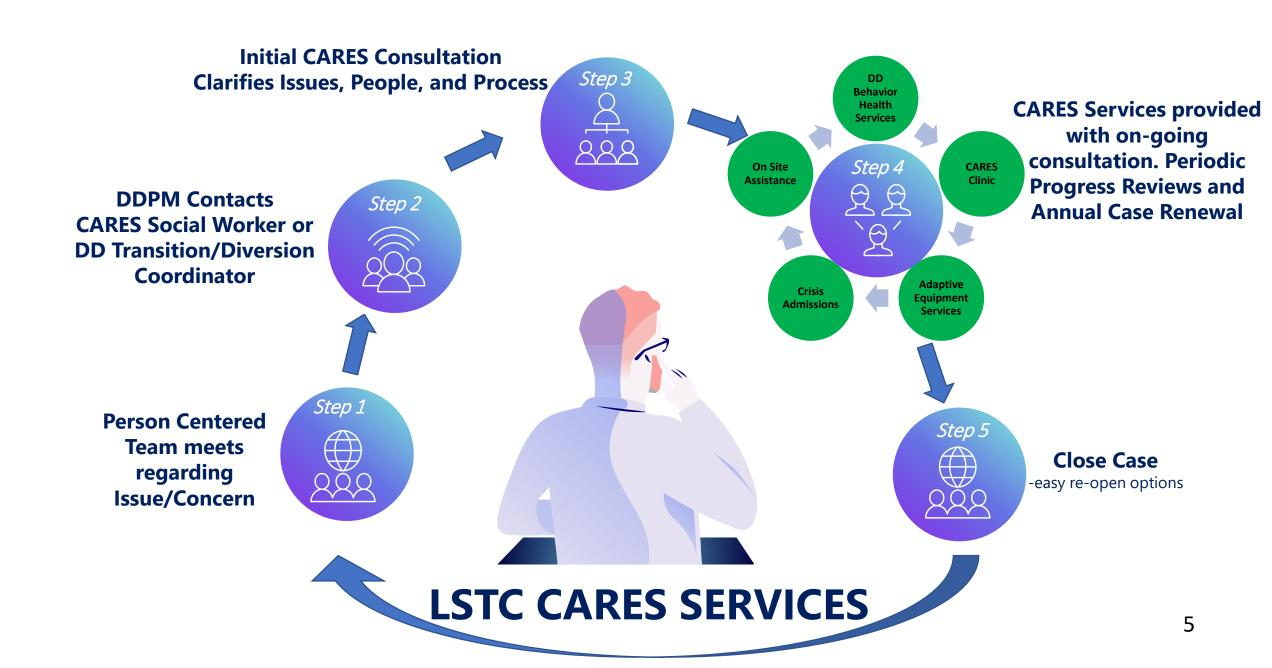
Heavily reliant on private provider/state collaboration



Phone consultation Intensive Assessments



On-site consultation and staff support



CRISIS RESPONSE SERVICES

Provided by LSTC CARES

Features of an effective DD Statewide Crisis Response System

- **□** Early intervention
- ☐ 24 hour response through Behavioral Health Mobile Crisis
- ☐ Reduction of risk/stabilization
- ☐ Strategies to support prevention or re-occurrence
- ☐ Follow-along service after out of home crisis events
- Community capacity building
- ☐ Crisis team members located statewide

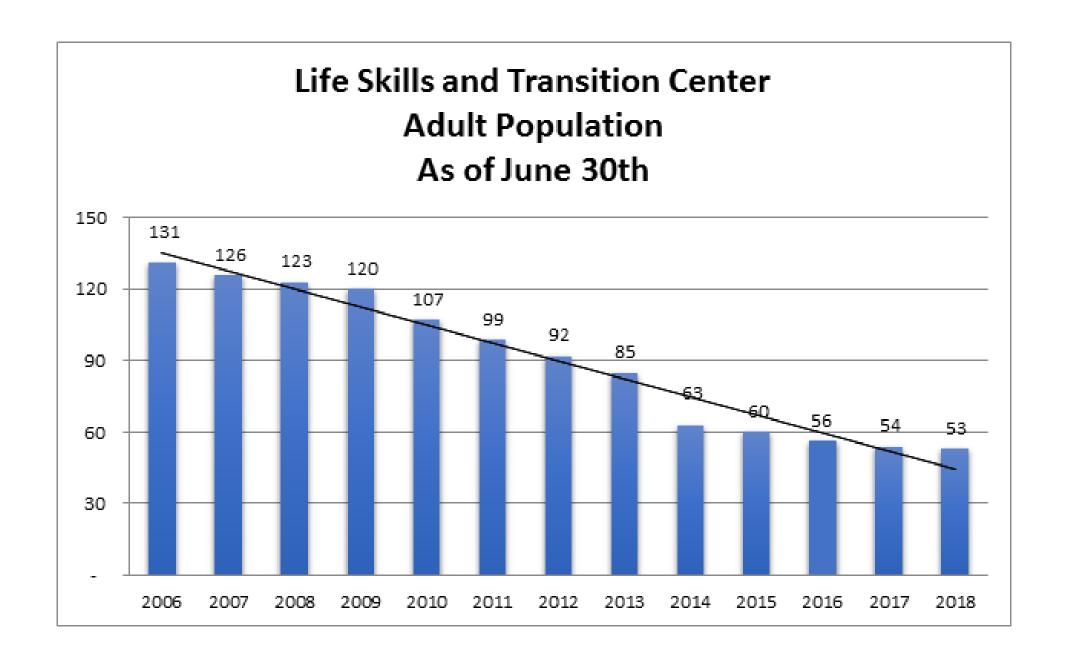
STATEWIDE CARES WILL PROVIDE THE FOLLOWING SERVICES

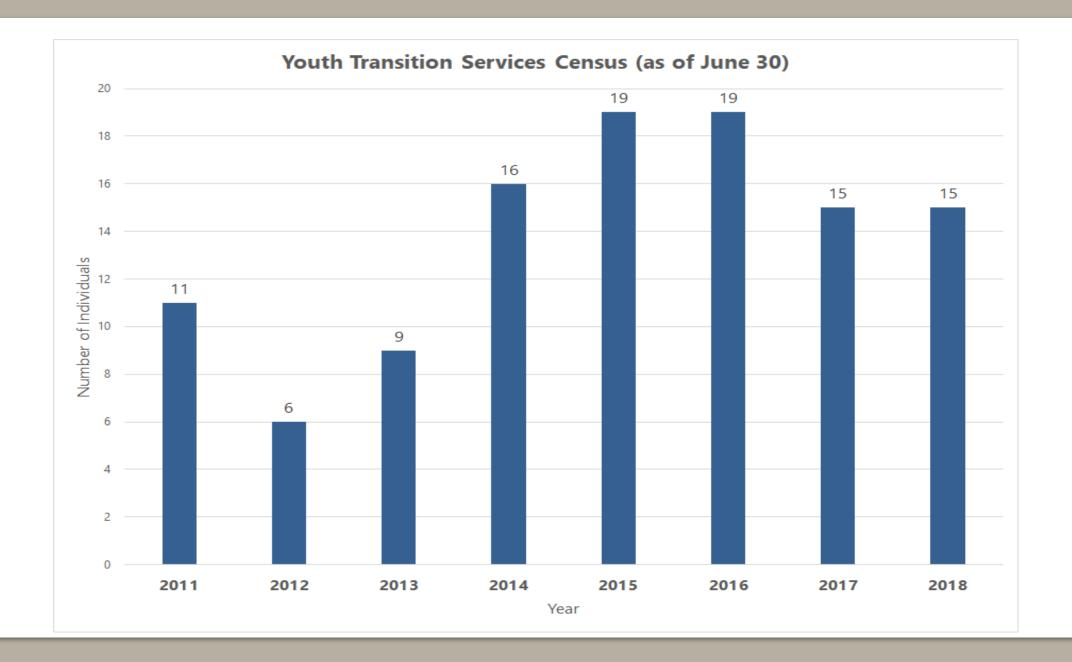
- In-home remote crisis supports/services (Behavioral Health Team with CARES specialists)
- o In-home technical assistance
- Training for community professionals, direct support staff, families and law enforcement or other emergency responders
- Assessment/observation services remote in persons' home.
- Crisis beds at the LSTC for short term admissions and stabilization.



TRANSITION

- Transition to the Community Committee.
- The Superintendent chairs the and includes members from DHS, community providers, family/guardians and community advocates.
- Transition Committee Philosophy Statement
- Transition Committee Goals

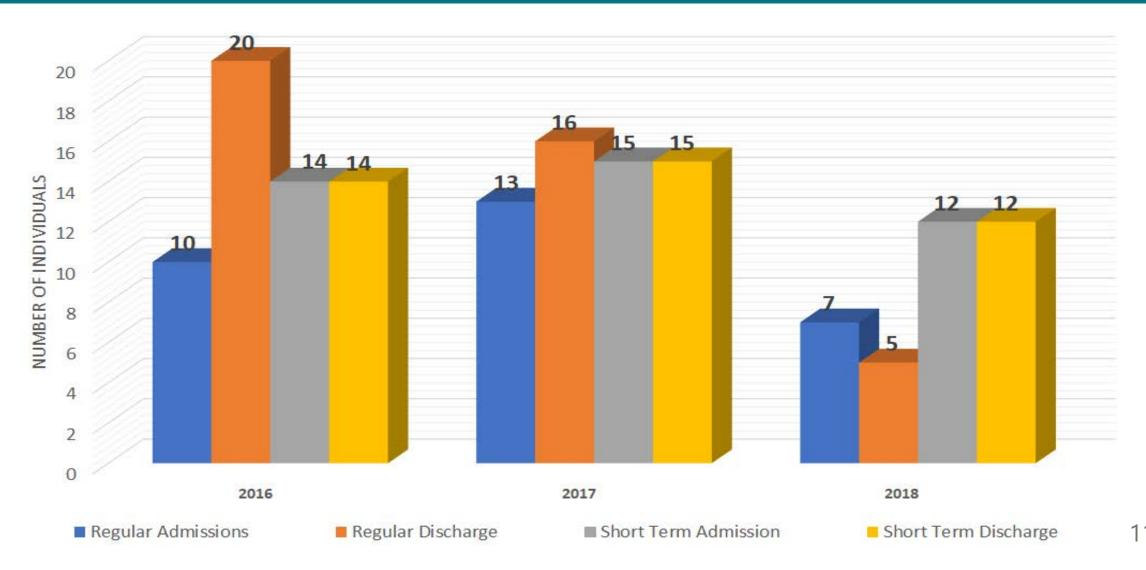




YOUTH ADMIT/DISCHARGE BY YEAR



Admissions and Discharges 2016-2018



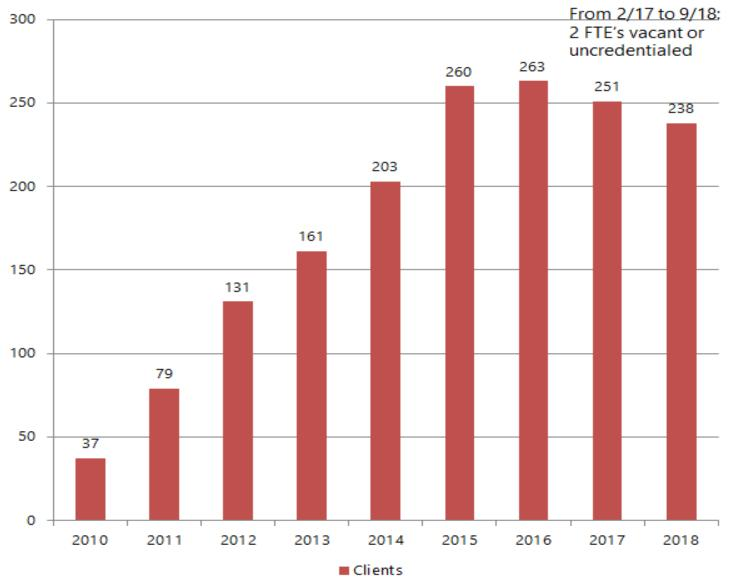
PROGRAM PRIORITIES CRISIS SUPPORTS

- Prioritize and enhance state wide crisis response services.
- Work collaboratively with Behavioral Health Division on Statewide Crisis Planning.
- Person Centered Transition
 Plans

- Continue building DD admission prevention and crisis support systems:
 - CARES Team (6 FTE's OAR)
 - CARES Clinic
 - DD Behavioral Health Service: continue Applied Behavior Analyst growth (1.5 FTE's OAR)

LSTC Developmental Disability Behavioral Health Service Caseload

Calendar Year - Statewide



Service Highlights

Caseload 2018: 238

o Regions: All 8

Providers: Over 20

Communities: Over 30

Applied Behavior Analysts

Positions: 7 with 5.5 filled

Vacancy: 1.5 vacant

Training: 1 (non-billing)

Credentials as of 12/2018:

5 Licensed ABA/BCBA

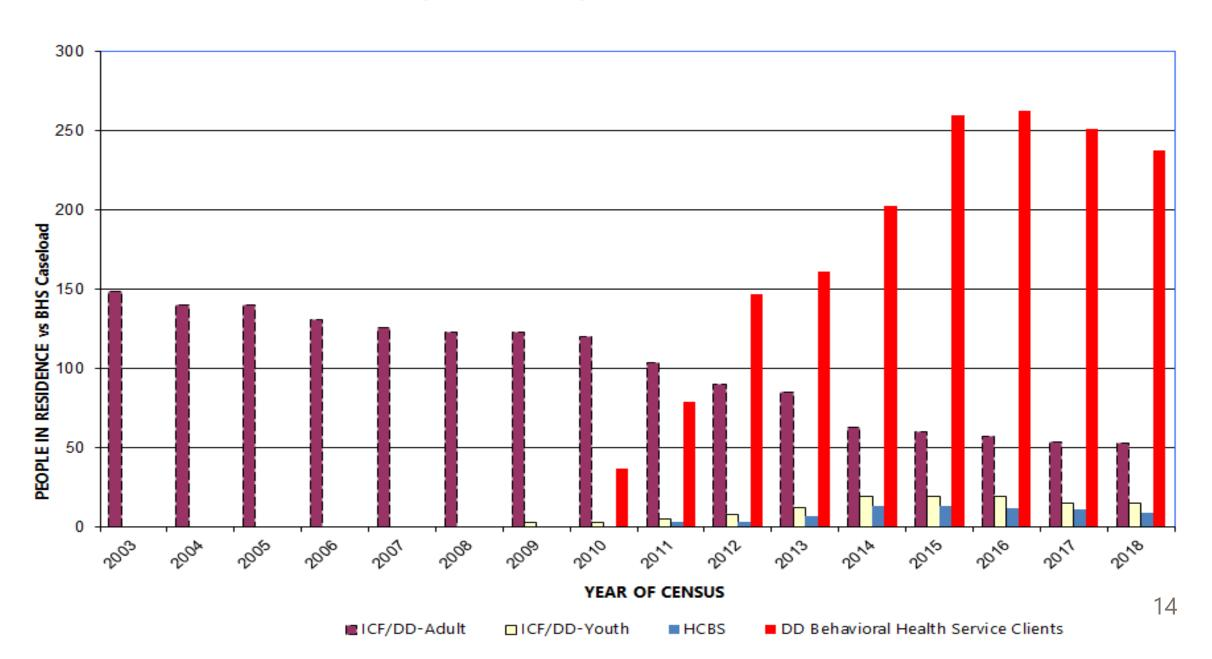
1 Registered ABA

o Barriers:

2 year recruiting per FTE

Training young ABA's


LSTC Population Compared to DD ABA's Caseload



CAMPUS CONSOLIDATION

- Update and remodel
 - General Living AreaImprovements
 - KitchenImprovements





CAMPUS IMPROVEMENTS

Demolition of Pleasant View and Refectory

UNESCO Energy Upgrade

RECRUITMENT, RETENTION, TURNOVER

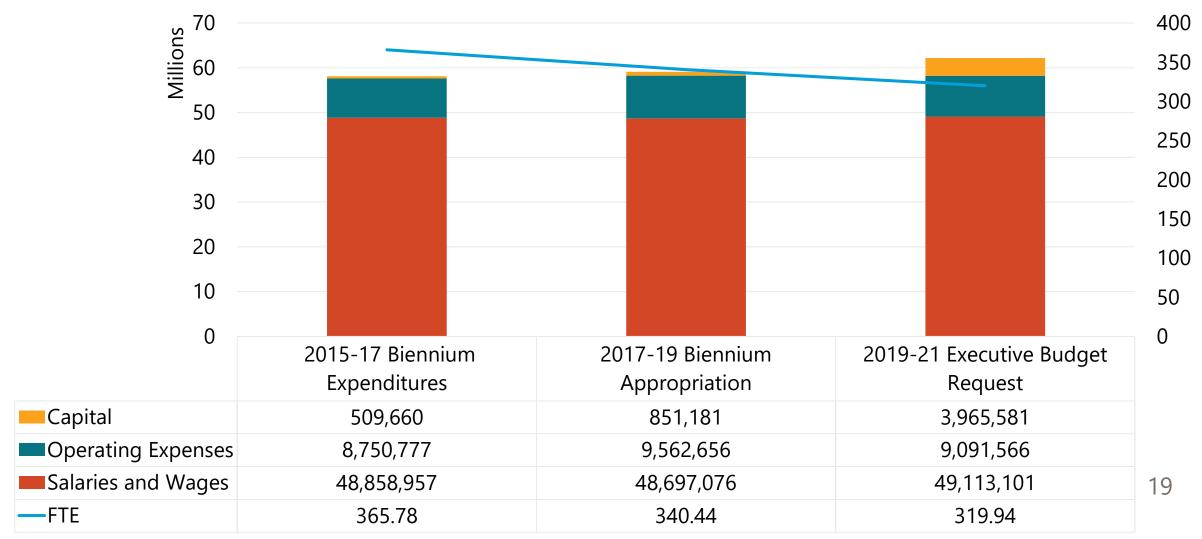
- The national turnover rate for Direct Support Professionals is 45 percent.
- LSTC turnover rate in 2018 is 16.37%
- We have utilized a variety of tools to address

OVERVIEW OF BUDGET CHANGES

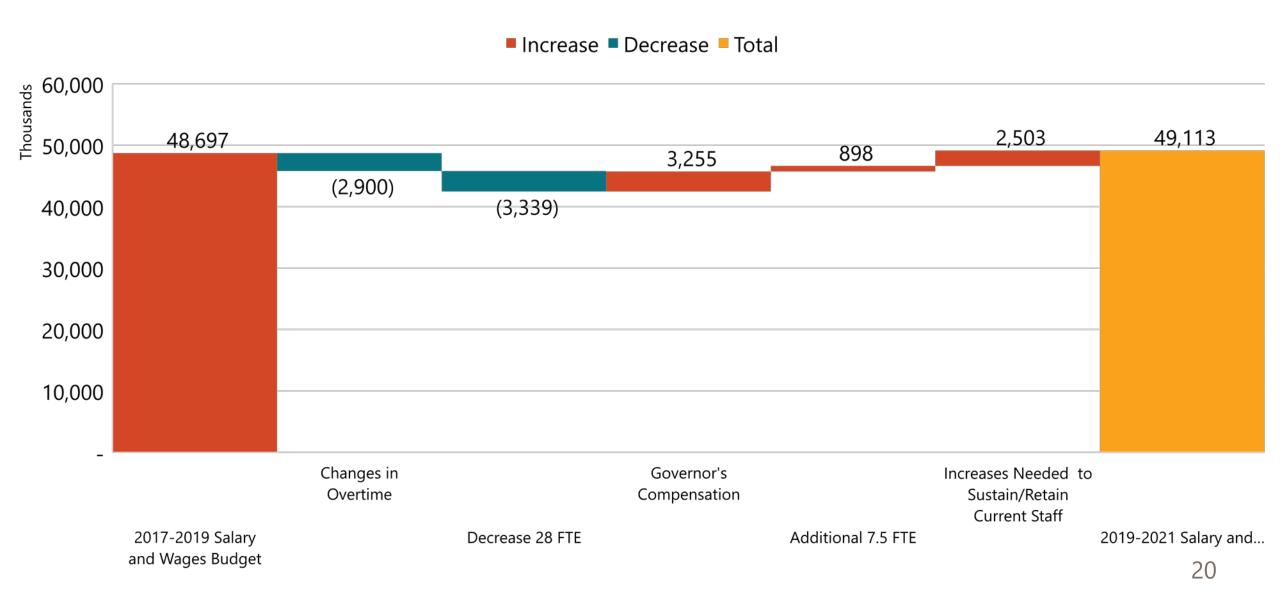
Description	2017-2019 Budget	Increase/ (Decrease)	2019-2021 Executive Budget
Salary and Wages	48,697,076	416,025	49,113,101
Operating	9,562,656	(471,090)	9,091,566
Capital	851,181	3,114,400	3,965,581
Total	59,110,913	3,059,335	62,170,248
General Fund	28,728,830	194,862	28,923,692
Federal Funds	27,002,845	(135,914)	26,866,931
Other Funds	3,379,238	3,000,387	6,379,625
Total	59,110,913	3,059,335	62,170,248
Full Time Equivalent (FTE)	340.44	(20.5)	313.87

OVERVIEW OF BUDGET CHANGES

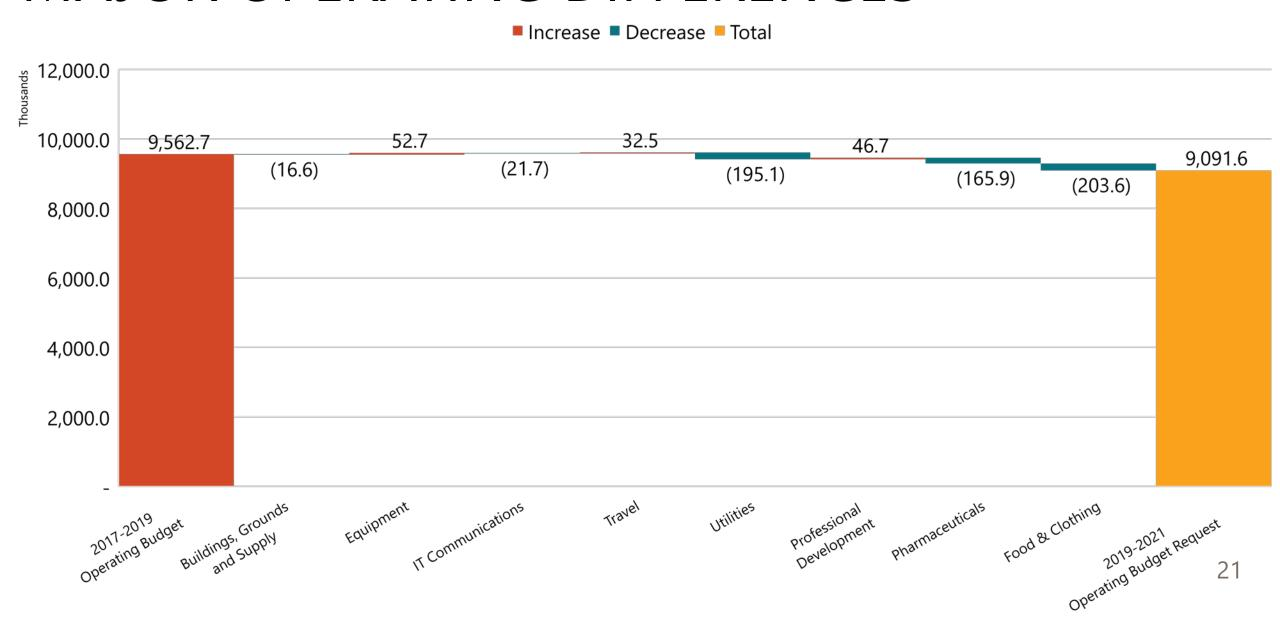




MAJOR SALARY AND WAGES DIFFERENCES

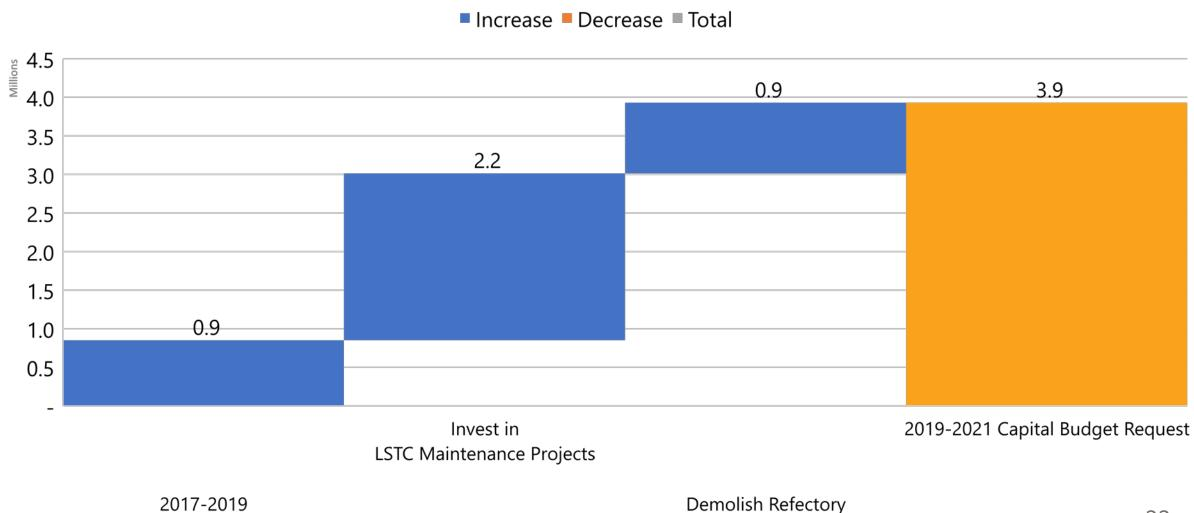


MAJOR OPERATING DIFFERENCES



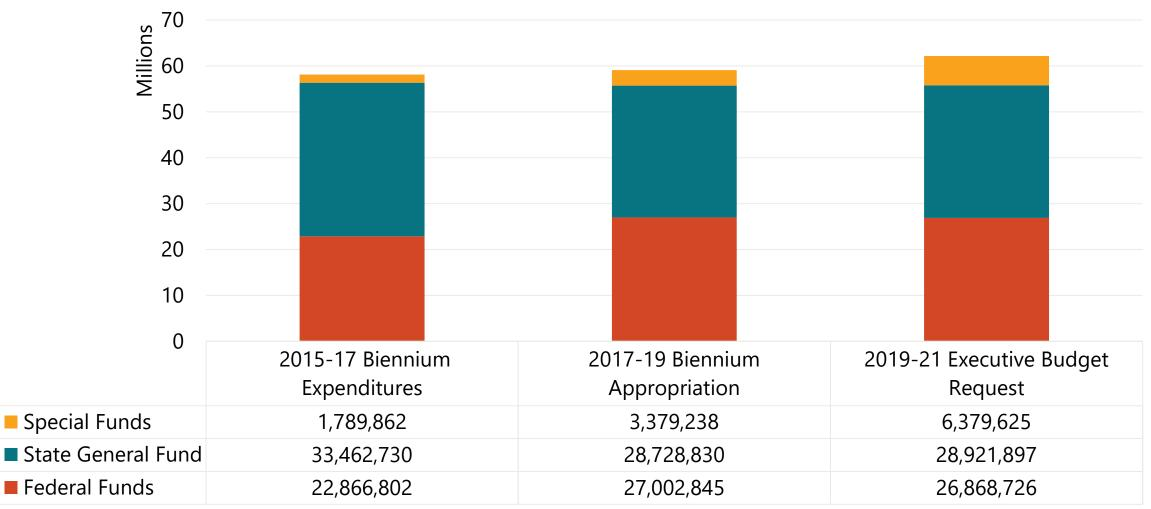
MAJOR CAPITAL DIFFERENCES

Capital Budget



OVERVIEW OF FUNDING

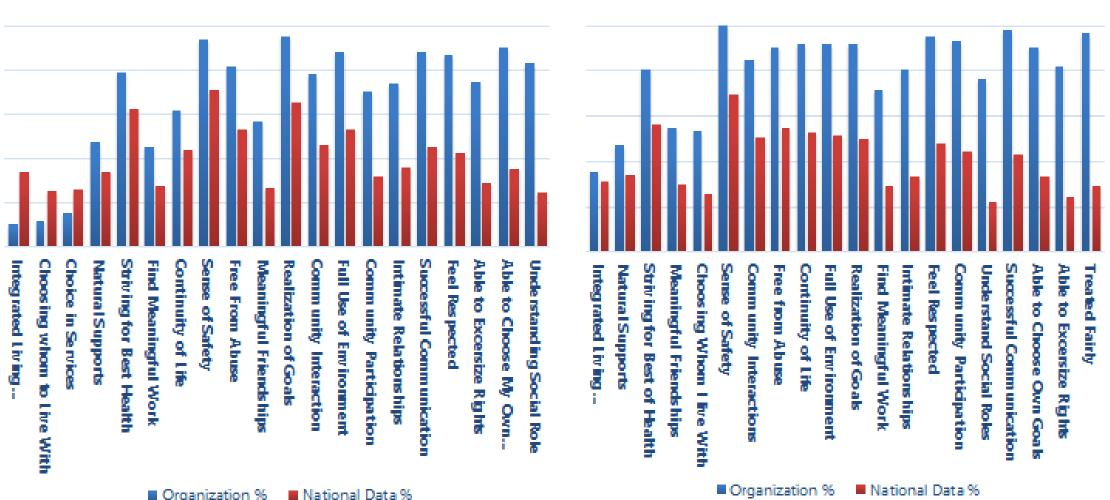




2018 statistical comparisons

LSTC vs National Averages in Personal Outcomes

LSTC vs National Averages in Supports Present



SUCCESS STORY

 From parent of youth who moved back to family home.

