Social Service Redesign Update

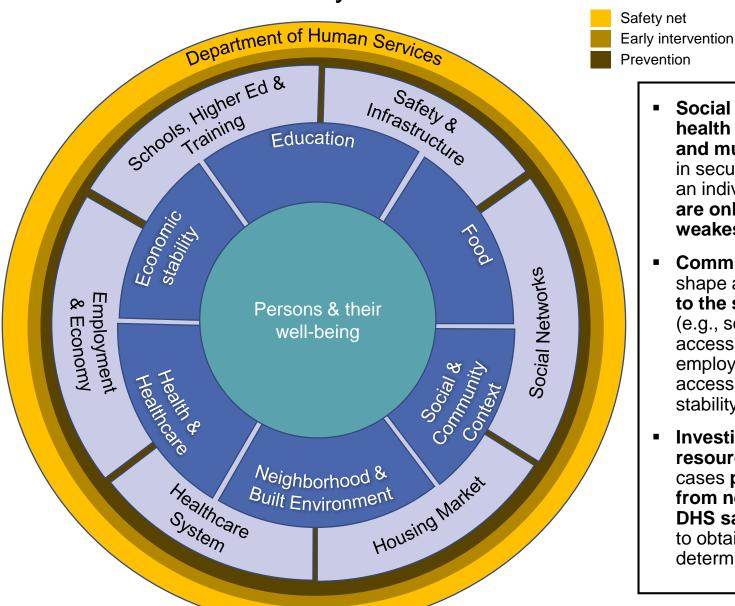
Interim Human Services Committee September 11, 2018



The mission of DHS is to provide quality, efficient, and effective human services, which improve the lives of people

Mission		Principles
	Quality services	 Services and care should be provided as close to home as possible to Maximize each person's independence and autonomy Preserve the dignity of all individuals Respect constitutional and civil rights Services should be provided consistently across service areas to promote equity of access and citizen-focus of delivery
	Efficient services	 Services should be administered to optimize for a given cost the number served at a service level aligned to need Funding in DHS should maximize ROI for the most vulnerable through prevention, early intervention and safety net services, not support economic development goals Cost-effectiveness should be considered holistically, acknowledging potential unintended consequences and alignment between state and federal priorities
	Effective services	 Services should help vulnerable North Dakotans of all ages maintain or enhance quality of life by Supporting access to the social determinants of health: economic stability, housing, education, food, community, and health care Mitigating threats to quality of life such as lack of financial resources, emotional crises, disabling conditions, or inability to protect oneself

To improve lives, DHS enables access to social determinants of health when community resources are insufficient



 Social determinants of health are all necessary and mutually reinforcing in securing the well being of an individual or family: they are only as strong as the weakest link

Community resources

Social determinants

of health

- Community resources shape and enable access to the social determinants (e.g., schools provide access to education, employment provides access to economic stability)
- Investing in community resources can in many cases prevent individuals from needing to access DHS safety net services to obtain the social determinants of health

Child Protective Services Assessment Pilot

Child Protective Services Assessment Redesign Pilot

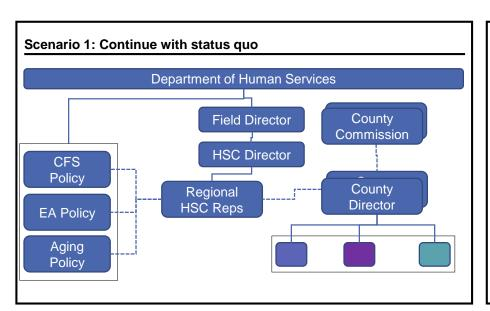
- Admin rule states that CPS assessment are required be closed in 62 days. Over the last 12 months, only 48% of cases statewide have been closed within 62 days. Only 85% in 181 days.
 - Why? Identified a list of constraints:
 - Staffing with a multidisciplinary team maybe only once a week and in some counties, once a month
 - Instead of subordinating to the child and family, we subordinate to technology and paperwork
 - We don't focus on quality or timeliness
 - Why? Not bad people just bad processes and policy
- Spent 3 weeks conducting an intense sprint to build the new CPS
 Assessment process to pilot in Badlands and Southeast ND from
 September 17 January 14 with the goal to scale statewide after Jan. 14
- Trained all pilot participants on Sept. 10 and 13

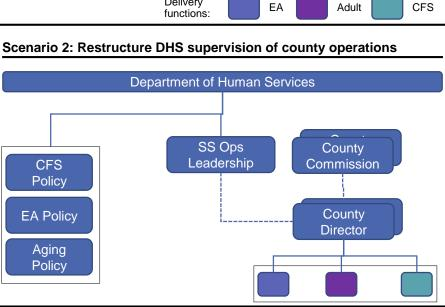
Child Protective Service Assessment Pilot Projected Outcomes

- Targets: 50% of assessments closed in 25 days / 75% in 35 days / 95% in 62 days
- Eliminated Multidisciplinary team
- Created a Family Assessment Instrument that assess four major factors vs. 21 factors - we've subordinated the technology to align with this
- Sharing common intake, common CPS workers and common CPS supervisors within both regions
- Built a CPS supervisor ratio of 1:6, without hiring anyone new to do this, we eliminated county boundaries and shared resources - not financially possible if we had to hire CPS supervisors for every six employees at county level
- Will be able to report outcomes beginning of upcoming Legislative session

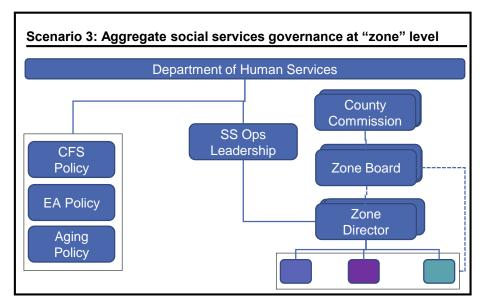
Draft Organizational Governance

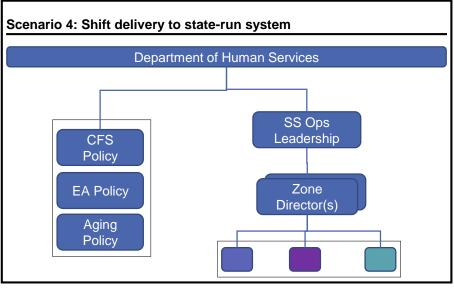
Scenarios for organizational governance



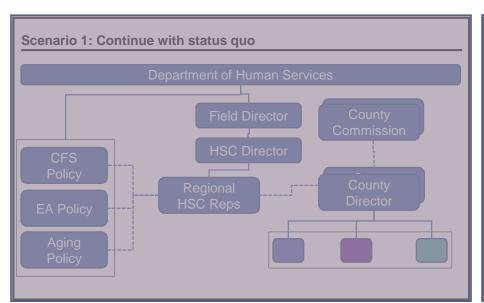


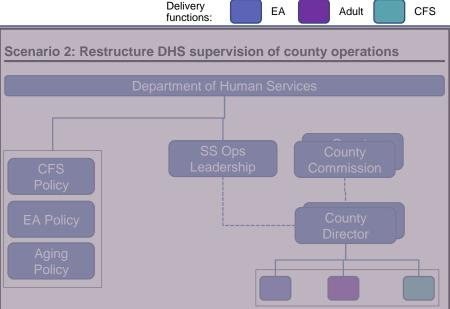
Delivery

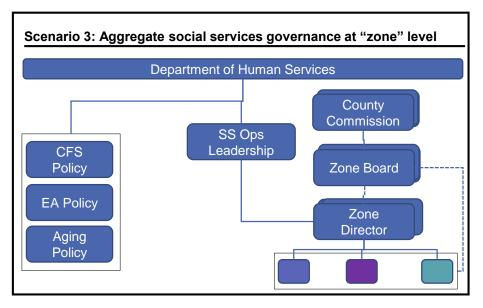


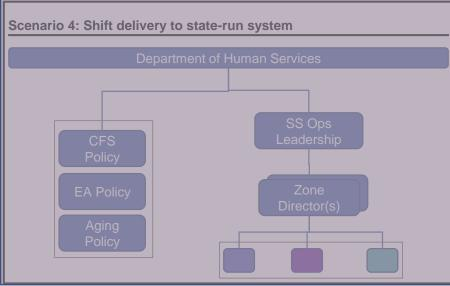


Scenarios for organizational governance









Scenarios for funding

Formula to county and/or zone State retained Hybrid distribution⁵

	Function	Est. Annual Formula Costs ¹	Funding Scenarios (FS)					
ategory			FS.1	FS.2	FS.3	FS.4	FS.5	FS.6
	Various child & family services	19,617,650						
Social Services	Targeted case management	5,676,305						
	Adult services	5,216,593						
	Child care licensing	2,093,158						
Eligibility	Food stamps, Medical, TANF	22,559,690						
	LIHEAP	1,579,126						
	Foster care assistance	831,119						
	Child care assistance	750,604						
	General assistance	197,391						
	Adoption assistance	54,542						
Other	Direct Charges	3,600,106						
	Other activities, non 119-allowable ²	336,815						
Indirect	IV-D Legal (Child Support)	120,939						
	Support and supervision personnel ³	10,898,893						
	Other 119-related indirects	3,462,752						
	Value of space + CWCA	2,559,848						
	Total ⁴	79,555,531						

Brief description of key scenarios:

- FS.1 = Continue with formula or adjusted version thereof
- FS.2 = State retainment of specialized functions
- FS.3 = State retainment of specialized functions and eligibility functions
- **FS.4** = State retainment of specialized functions and adult services functions
- **FS.5** = State retained specialized, eligibility, and adult services functions
- FS.6 = State retainment of funds for all functions
- 1 For costs linked to cost pools on the 119 (all functions in "Social Services" and "Eligibility" categories), the associated costs are estimated by multiplying the relevant cost pool by the RMTS hits distribution within that cost pool
- 2 Costs for other activities are estimated by extrapolating the estimated SFY18 costs based on SFY13-16 costs and multiplying twice by 1 plus an inflation factor of 3%
- 3 Support and supervision personnel costs are backed out of the 119 Indirects cost category by adding up the estimated fully loaded salaries (estimated with state benefit packages) for county employees with director or admin-related job classifications

data from February 18

⁴ Applying the same methodology for accounting for total costs to the SFY15 119 cost reports and non-allowable cost reports yields a total cost estimate of ~72m, just under formula estimate 5 "Hybrid distribution" here refers to a funding split where a proportion of the funds would be retained by the state depending on the distribution of requirements for the given function Source: SFN 119 Costs for SFY18; Non-119 allowable cost reports from SFY13-16; Random Moments Time Study (RMTS) hits from July 17 – May 18 (11 mo. period); County provided salary