

Economic Assistance

Connecting people to resources that help meet basic needs



The process used to update income and asset limits for public assistance programs and the frequency of updates

	Income limit in ND	Income limit based on	Frequency of update to income limits	Asset limit	Asset limit based on	Frequency of update to asset limits	Avg # participating in program
CCAP	60% SMI	State Law	Annually on 10/1	\$1 Million	Federal Law	N/A	2,780 children ages 0-13 per month (1,600 families)
LIHEAP	60% SMI	Federal Law	Annually on 10/1	N/A	N/A	N/A	12,700 households per season
TANF	22-25% FPL	State Law	Last update 2015	\$3,000 - HH of 1 \$6,000 - HH of 2 \$25/additional member	State Law	Last update 2001	945 families per month
SNAP	Gross Inc - 130% FPL Net Inc - 100% FPL	Federal Law	Annually on 10/1	\$3,750 – HH w/elderly or disabled member \$2,500 for all others	Federal Law	Annually on 10/1	48,000 people per month (23,000 households)

The flexibility of the department to set income and asset limits for programs

	Max federal income threshold	State program's income threshold	Other flexibilities available
CCAP	85% SMI	60% SMI at Initial Application 85% SMI at Review (Graduated Phase Out)	Federal law and state adminitrative rules allow for an income threshold up to 85%
LIHEAP	60% SMI or 150% FPL, whichever is higher	60% SMI	
TANF	N/A	Based on Standard of Need	Admin Rule defines "standard of need" (shelter, food, clothing, personal needs, household supplies, and fuel and utilities)
SNAP	Gross Income - 130% FPL Net Income – 100% FPL	130% FPL – Gross Income 100% FPL – Net Income	Broad Based Categorical Eligibility, which allows for income up to 200% FPL and removes asset test

FPL = Federal Poverty Level

SMI = *State Median Income*

HCR3013

Comparison of the 2021 state median income (SMI) and the federal poverty level

	Federal Poverty Level		30% SMI		60% SMI		100% SMI	
Household	Annual	Hourly	Annual	Hourly				Hourly
Size	Income	Wage	Income	Wage	Annual Income Ho	urly Wage	Annual Income	Wage
1	\$ 12,880	\$6.19	\$ 16,238	\$ 7.81	\$ 32,475	\$ 15.61	\$ 54,125	\$ 26.02
2	\$ 17,420	\$8.38	\$ 21,233	\$ 10.21	\$ 42,467	\$ 20.42	\$ 70,778	\$ 34.90
3	\$ 21,960	\$10.56	\$ 26,230	\$ 12.61	\$ 52,460	\$ 25.22	\$ 87,433	\$ 42.04
4	\$ 26,500	\$12.74	\$ 31,226	\$ 15.01	\$ 62,452	\$ 30.03	\$ 104,087	\$ 50.04
5	\$ 31,040	\$14.92	\$ 36,222	\$ 17.41	\$ 72,444	\$ 34.83	\$ 120,740	\$ 58.05
6	\$ 35,580	\$17.11	\$ 41,219	\$ 19.82	\$ 82,437	\$ 39.63	\$ 137,395	\$ 66.06
7	\$ 40,120	\$19.29	\$ 42,155	\$20.26	\$ 84,310	\$ 40.53	\$ 140,517	\$ 67.56
8	\$ 44,660	\$21.47	\$ 43,092	\$ 20.72	\$ 86,184	\$ 41.43	\$ 143,640	\$ 69.06

EVERY OCCUPATION HAS A DIFFERENT EARNING PROFILE, WHICH HELPS US UNDERSTAND WHO MAY BE ELIGIBLE FOR ASSISTANCE Sampling of occupations by average wage (2020)







Less than \$13 / hr	\$13 - \$20 / hour	\$20 - \$28 / hour	\$28 - \$35 / hour
Waiter/Waitress Child care worker Dishwasher Bartender Cafeteria worker Short order cook Cashiers Veterinary Assistant	Pharmacy tech Home health PT assistant Hair stylist Retail Farmworker Restaurant cook Data entry EMTs & paramedics Carpet installers Maintenance workers Nursing assistant Laborer Substitute teacher Extraction helper	Carpenter Loan processor Legal secretary Correctional officers Auto service tech Surgical tech Roofer Lic Practical Nurse Dental assistant Firefighter Surgical assistant Clergy Social worker Police Hotel manager	School counselor Rotary drill oper HR specialist Accountant Real Estate Sales PR specialist Counselor Registered Nurse Computer network specialist Construction supervisor Dental hygienist Architecture occ Speech pathologist

84% OF JOBS IN THE ND LABOR MARKET PAY AN AVERAGE WAGE OF \$35/HOUR OR LESS







Less than \$13 / hr

Waiter/Waitress
Child care worker
Dishwasher
Bartender
Cafeteria worker
Short order cook
Cashiers
Veterinary Assistant

70,770

of people employed in a job with average wage of <\$13/hour

> represents 10% of total jobs

\$13 - \$20 / hour

Pharmacy tech
Home health
PT assistant
Hair stylist
Retail
Farmworker
Restaurant cook
Data entry
EMTs & paramedics
Carpet installers
Maintenance workers
Nursing assistant
Laborer
Substitute teacher
Extraction helper

219,49031%

\$20 - \$28 / hour

Carpenter Loan processor Legal secretary Correctional officers Auto service tech Surgical tech Roofer Lic Practical Nurse Dental assistant Firefighter Surgical assistant Clergy Social worker Police Hotel manager Truck driver

215,20030%

\$28 - \$35 / hour

School counselor
Rotary drill operator
HR specialist
Accountant
Real Estate Sales
PR specialist
Counselor
Registered Nurse
Comp network specialist
Construction supervisor
Dental hygienist
Architectural drafter
Speech pathologist

90,740 *13%*

>\$35/hr

Engineer
Constr mgr
Electrician
Lineman
Gen/Op mgr
Loan officer
Lawyer
Sales
Software dev
Veterinarian
Pharmacist
Physician
Dentist
Psychologist

114,730 16%

HOUSEHOLD INCOME CAN BE VIEWED THROUGH MANY LENSES

of North Dakota individuals and households by two definitions of income

Individuals

742,000

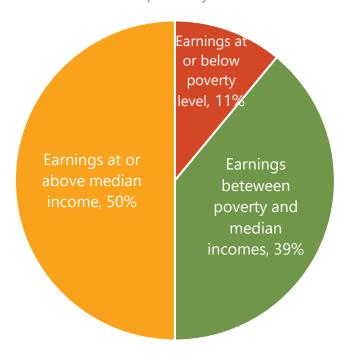
Below 100% FPL	100-200% FPL	200-250% FPL	250-300% FPL	>300% FPL
			Source: Cens	us CPS 2017-2018
84,000	112,000	66,000	59,000	420,000
11%	15%	9%	8%	57%

FPL = Federal Poverty Level

While the varying definitions programs use to define household income don't match precisely, most provide a way to think about three primary household income tiers

- Income near or below the federal poverty level (In ND = 10-12%)
- Income near or above state median income (In ND = 45-55%)
- Income between fed poverty and state median (In ND = 38-40%)

Approximate % of ND population in each of three primary income tiers



ECONOMIC ASSISTANCE

Temporary Assistance to Needy Families (TANF)

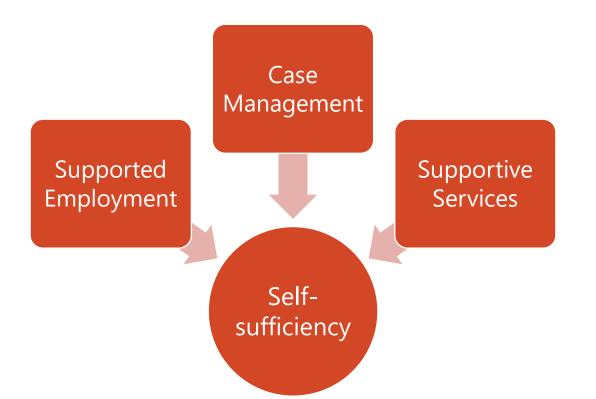
TANF provides assistance to needy families with children who are deprived of parental support or care.

Which means that a parent is absent due to divorce, separation, death or one or both parents are aged or disabled.



An overview of TANF Job Opportunities and Basic Skills (JOBS) program

Adults receiving TANF benefits must participate in the Job Opportunity and Basic Skills (JOBS) Program.



JOBS

TANF partners with employment contractors to provide services through the JOBS program:

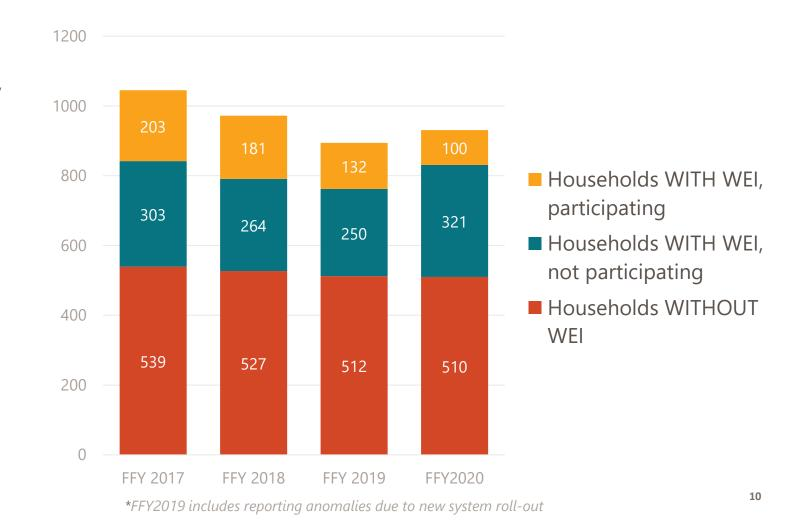
- Job Service of ND
- Turtle Mountain NEW
- Community Options, Inc.

\$3.7 M per year, including supportive services

TANF WORK ELIGIBLE INDIVIDUALS (WEI)

The ND TANF program typically sees approximately 50-70% participation in the JOBS program (in households with a workeligible individual (WEI)).

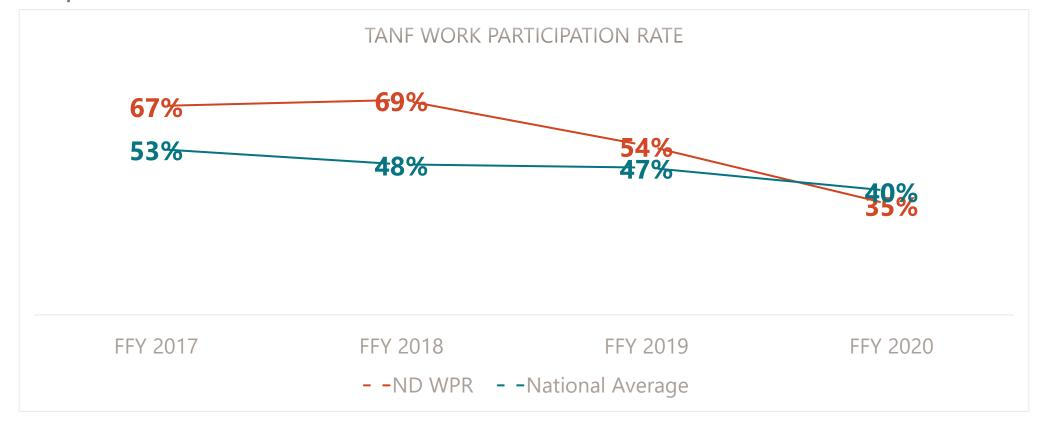
During the pandemic, participation in the TANF JOBS program declined to approximately 24% of households with a WEI.



TANF WORK PARTICIPATION RATE

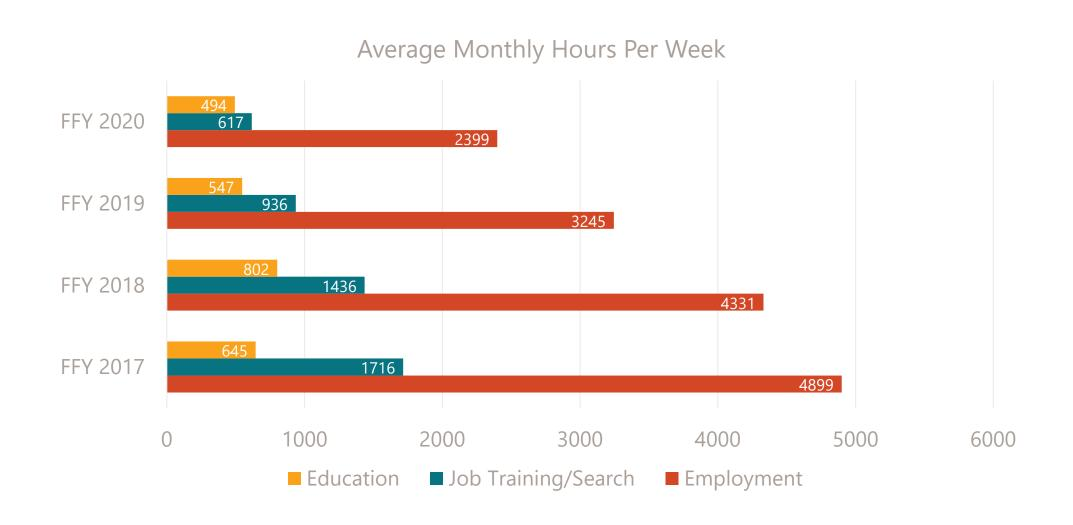
Measure how well states engage TANF families in work activities

The TANF work participation rate represents the percentage of adults in defined work requirements.



TANF WORK ELIGIBLE INDIVIDUAL (WEI)

Number of hours logged for various work activities



ECONOMIC ASSISTANCE

Supplemental Nutrition Assistance Program (SNAP)

Provides nutrition
benefits to supplement
the food budget of
needy families so they
can purchase healthy
food and move towards
self-sufficiency



An overview of SNAP Employment and Training program (E&T)

Basic Employment & Skills Training (BEST

- Mandatory Program
- Burleigh and Cass HSZ's
- Intended to expose participating individuals to job seeking and retention skills
- Served an average of 60 individuals per month in CY 2019

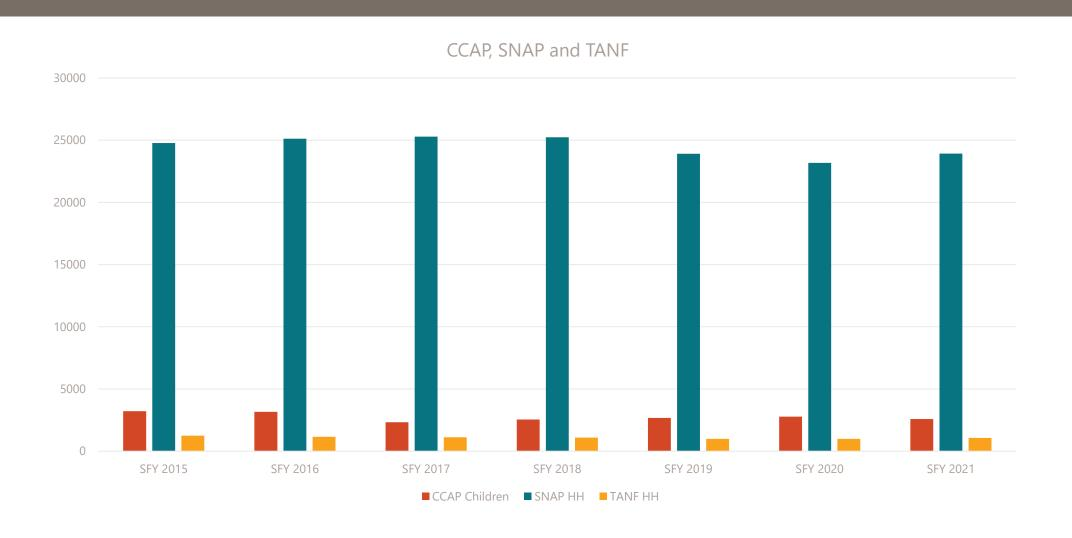
*All individuals were exempt from participation 03/2020 - September 1, 2021, due to the pandemic.

NDWorks

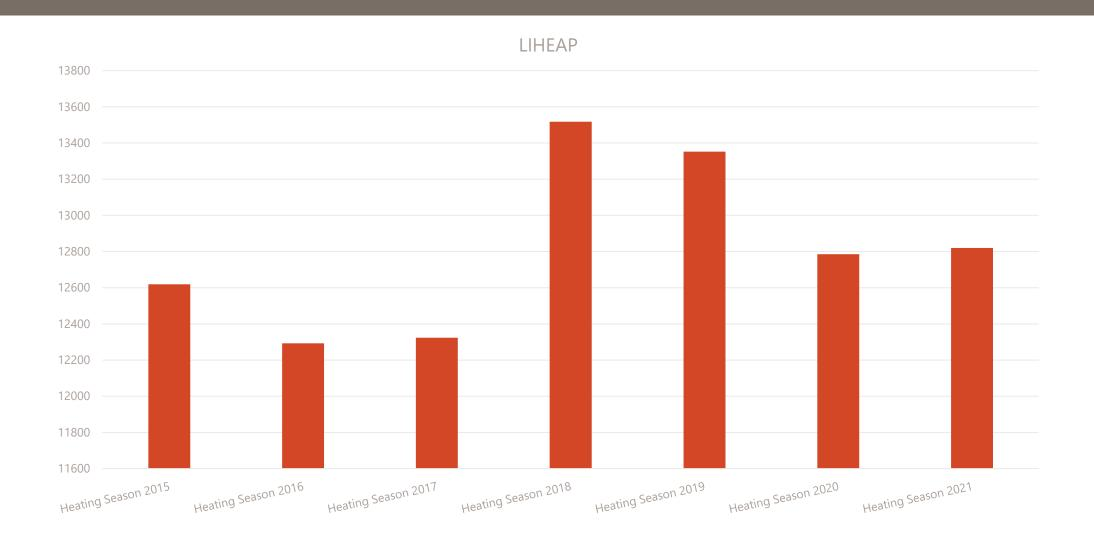
- Voluntary Program
- Statewide effective 04/2020
- Provide participating individuals opportunities to overcome barriers, gain skills, training or experience and participate in supervised search activities to improve their employment prospects.
- Served an average of 40 individuals per month in CY 2021

SNAP partners with Job Service of ND & Community Options, Inc. to provide services for these programs. \$400,000 per year, including supportive services

PROGRAM UTILIZATION



PROGRAM UTILIZATION





Contact Information

Michele Gee, Director Economic Assistance Division 600 E Boulevard Ave, 3rd Floor, Judicial Wing Bismarck, ND 58505

Phone: 701-328-1633 Toll Free: 800-755-2716

ND Relay TTY: 800-366-6888

E-mail: dhseap@nd.gov

